

A resource for mainstream and ESOL teachers

Acknowledgments

The Ministry of Education would like to thank:

- the principal writers, Dr Helen Nicholls (Ministry of Education) and Jannie van Hees (Faculty of Education, The University of Auckland);
- the members of the reference groups;
- the teachers who collected the writing samples;
- the schools, teachers, and School Support Services advisers involved in the trial of the draft document;
- Esther Kiernan;
- the project teams at Learning Media and the Ministry of Education.

Published 2008 for the Ministry of Education by Learning Media Limited, Box 3293, Wellington, New Zealand. www.learningmedia.co.nz

All text, illustrations, and photographs copyright © Crown 2008 except those on pages:

22–23 Going to the River, text © Feana Tu'akoi 2000, illustrations © Kirsty Lillico 2000;

24–25 Going Fishing, text © Dot Meharry 2001, illustrations © Elspeth Alix Batt 2001;

26-27 Purr-fect!, text © Dot Meharry 2004;

28-29 Wind Power, text © Pat Quinn 1995;

30–31 White Sunday in Sāmoa, photographs © Jill MacGregor 2003;

32–33 "Breakfast in the Bus", School Journal, Part 1 Number 4, 2002, text © Dot Meharry 2002;

34-35 "Moving Old Houses", Junior Journal 28, 2003, text and photographs © Sue Gibbison 2003;

36–37 "Mussel Time", School Journal, Part 3 Number 1, 2003, text and photographs © John Hart 2003;

38–39 *Paddle Power*, School Journal Story Library, 2001, text © Maggie Lilleby 2001, photographs © Grant Stirling 2001;

40-41 Charged, Applications, 2003, photograph © PhotoDisc Inc.

These texts were all published by Learning Media for the Ministry of Education.

The illustrations on pages 26-27 are by Peter Campbell, and those on pages 28-29 are by Donna Cross.

All rights reserved. Enquiries should be made to the publisher.

Dewey number 428.0071 ISBN 978 0 7903 2602 3 Item number 32602

Contents

Introduction	3
The English Language Learning Progressions and related resources	4
Oral Language — Listening and Speaking	7
The oral language progression	9
The oral language matrix: output The oral language matrix: input	11
Reading	13
The reading progression	17
The reading matrix	19
Sample texts for reading	21
Writing	42
The writing progression	43
The writing matrix	45
Samples of learners' writing	47
Developing Independent Learners	77
Examples of learning prompts and strategies	79
Record of Progress	81
Glossary	82
References	87



Introduction



This booklet describes the learning pathways that learners in years 5–8 typically follow as they acquire an additional language (New Zealand English).

English language learners in years 5-8 are usually between nine and thirteen years of age. This group will include new learners of English as well as learners who are progressing through the later stages of the English Language Learning Progressions (ELLP). Some learners may come from a refugee background and may have limited or no prior experience of school. The English language level of learners in years 5-8 may be anywhere from the Foundation Stage to Stage 3 of the English Language Learning Progressions, so this booklet includes examples of oral language, texts for reading, and learners' writing that are appropriate for this age group at these four stages.

Teachers' expectations of an English language learner's use of language need to be aligned with the individual's developmental stage. Teachers' expectations of progress should also take the learner's stage of cognitive development into account.

An English language learner's level of English is usually related closely to their education levels in their first language and their previous English language learning. (There are also many other factors that affect a learner's progress – see pages 6-8 of the introductory booklet for information about these.)

English language learners in years 5–8 who are at the early stages of the progressions need systematic support from their teachers to gain the English language skills they need for learning at their cohort (peer) level in all the curriculum areas. Teachers also need to adapt and modify curriculum content so that these learners are better able to understand it. This booklet can help you to decide how far to adapt the content of oral and written resources to personalise learning for your diverse learners (as recommended in Quality Teaching for Diverse Students in Schooling: Best Evidence Synthesis).

It's therefore vital that the language-learning needs of learners in years 5-8 are diagnosed accurately so that they can get the kind of help they need. ESOL specialists (and other relevant specialists) should be involved in diagnosing each learner's language-learning needs and in adapting the content of learning resources to meet these needs. You can look at some successful adaptations of content for English language learners in mainstream classes on the DVD series Making Language and Learning Work 3 (forthcoming) and on ESOL Online (www. tki.org.nz/r/esol/esolonline/).

It's also important to reinforce the value of an English language learner's first language.1 Research shows that when a learner is encouraged to discuss concepts and tasks in their first language, their achievement is likely to be higher.

This booklet is arranged into three sections: Oral Language, Reading, and Writing, each relevant to teachers of learners in years 5–8. It also includes a section with learning prompts that are appropriate for this age group. The Record of Progress form on page 81 allows teachers to record the progress of individual learners.

The English Language Intensive Programme Years 7-13 Resource provides detailed models of texts for teaching oral language, reading, and writing. These texts are relevant to a number of curriculum areas and include descriptions of language features. The resource also suggests

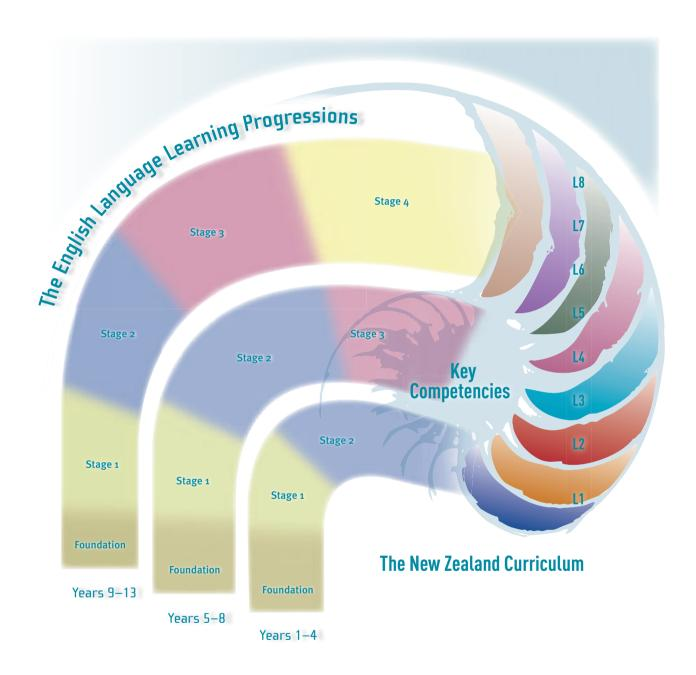
teaching approaches to support English language learners.

Although the term "first language" is commonly used in the singular, some learners may have more than one

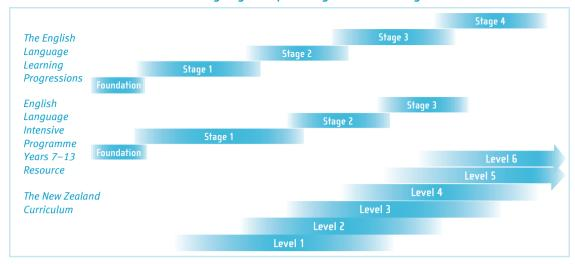
first language.

It is very important to check how much prior formal education newly arrived students in years 5-8 have had.

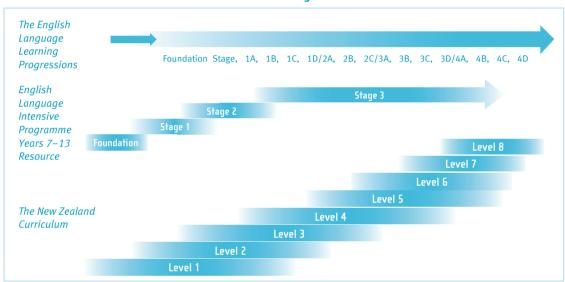
The English Language Learning Progressions and related resources



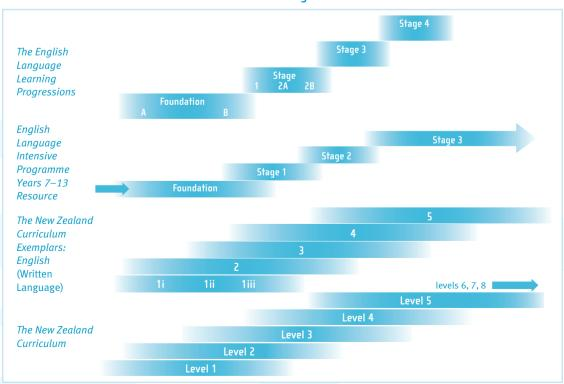
Oral language – speaking and listening



Reading



Writing



Relating the English Language Learning Progressions to other frameworks and resources

The oral language, reading and writing progression diagrams on page 5 show the relationships between the stages of the English Language Learning Progressions (ELLP), the New Zealand Curriculum, and the *English Language Intensive Programme Years* 7–13 *Resource* (ELIP). For writing, the stages of the New Zealand Curriculum Exemplars for English (Written Language) are also shown.

The oral language progression diagram shows the relationship between the stages of the ELLP, the New Zealand Curriculum, and ELIP. The foundation stages of the ELLP and the ELIP begin at an earlier point than the levels of the New Zealand Curriculum. This reflects the difference between a native speaker of English who already has an oral language base in English before they start school and an English language learner who is just beginning to learn English.

The reading progression diagram shows the relationship between the stages of text development in the ELLP, the language outcomes of the ELIP, and the eight levels of the New Zealand Curriculum.

The writing progression diagram shows the relationship between the stages of writing development in the ELLP, the ELIP, and the New Zealand Curriculum Exemplars for English (Written Language), and the eight levels of the New Zealand Curriculum.

In the oral language, reading, and writing progression diagrams, there is no clearly defined beginning or end to any of the stages. A learner's performance varies in different contexts and always depends on what they bring to the task, their age, the demands of the task, their level of first-language literacy, and the quality and extent of the teacher's scaffolding. The progressions are not restricted to the English curriculum area: oral language, reading, and writing need to be developed in all the learning areas.

Oral Language — Listening and Spelling

Oral language is sometimes assumed to be less complex than written language. Spoken language that occurs in face-to-face contexts and is about things that the learner can see is often easier to comprehend than written language that refers to abstract concepts or unfamiliar ideas. However, oral language can also involve abstract concepts and ideas that are new to the learner, and (unlike written language) it can't usually be reviewed by the listener. Oral language is often as complex as written language and is sometimes more difficult to process. It challenges the learner in different ways from written language.

Children learn to speak their first language before they learn to read and write it, and it's widely known that they will learn to read and write more easily if they have first developed a rich bank of oral language. However, unlike a **native speaker** of English, an English language learner hasn't necessarily established an oral language base in English as part of their development before they start school. An English language learner may, therefore, not have an existing basis in oral language on which to build English literacy skills.

What's different about speaking and listening in an additional language?

There are many interrelated factors that may influence an English language learner's proficiency in oral language, including:

- the content of their previous English language instruction (if any);
- the teaching approaches used in previous English language instruction (if any);
- the age at which they begin (or began) learning English;
- their level of confidence in speaking English.

English language learners in New Zealand are learning English in a context where it's the everyday language of the majority of the community. All new English language learners face significant challenges when speaking and listening to New Zealand English. At the same time as they are learning the vocabulary and grammatical structures of the new language, they're also working to gain control over other features of oral language. They need to learn the sounds of English words, the subtle meanings conveyed by changes in tone and speed, and the differences in meaning that a change in stress can make. (For example, "refuse", with the stress on the first syllable, is a noun that means "rubbish", but "refuse", with the stress on the second syllable, is a verb that means "to say no to something".) These are called the **prosodic features**² of a language. Prosodic features combine with **non-verbal language** features, such as facial expressions, to create and convey meaning, and both are culturally determined dimensions of the language. It takes time to learn the significance of the prosodic features of a new language.

Some learners will need to adjust their prior learning of one variety of English (such as American English) in order to learn New Zealand English, which has its own distinct features of pronunciation and vocabulary. For example, New Zealand English includes some words from te reo Māori.

Some learners who can already read and write in their first language may learn to do the same in the new language before they are able to comprehend it orally. This is especially likely if they first learned English at school in a context where:

- English was not the language of the community;
- teachers focused more on written English than on oral English;
- there were few opportunities to listen to or speak with native speakers of English.

Why can some learners read and write in English before they learn to speak it?

² The Cambridge Encyclopedia of Language, by David Crystal, discusses different aspects of spoken and written language. It explains how the prosodic features of each language differ and how they are interpreted and expressed in different cultures. Prosodic features are also described in Exploring Language, Ministry of Education, 1996.

Learners will generally understand more than they can say – their receptive language will be more advanced than their productive language.

Learners need to develop oral language in all the learning areas, not just in English.

Why should we wait longer before expecting a response from an English language learner?

English language learners need continuing access to oral input in their first language and encouragement and opportunities to think and talk in their first language.

Many English language learners who come to New Zealand schools are from backgrounds like this. Because they have some knowledge of the language structures and vocabulary, they have an initial advantage over those who have never learned English. However, these learners, in particular, will need their teachers to provide explicit support for their oral language development.

On the other hand, there are learners who can communicate effectively in English in social contexts but who have very little experience in understanding and speaking English in curriculum contexts. These learners will need their teachers to provide explicit support to help them extend their bank of spoken English to include the English vocabulary and structures needed for classroom learning.

There are also English language learners who will begin learning oral and written English at the same time. They will be learning the grammatical structures, vocabulary, sound system, and writing system of the new language all at once and will need explicit support in all aspects of language learning.

When English language learners begin to speak English, their first language is likely to have a strong influence on their grammar and pronunciation. But if they begin learning English at an early age, they may eventually show few if any indications (such as in stress patterns or accent) that it's not their native tongue.

Many factors can affect a learner's speaking proficiency. Each time a learner speaks, what they say will be affected not only by their knowledge of the language but also by the sociocultural context, for example, whether they know the person they are speaking to. The English language learner may also need to explore and discuss the differences between non-verbal and prosodic features of their first language (such as body language and intonation) and those of English, as these features are often culturally specific. Because of the complexity of oral language production, teachers (and other listeners) often need to allow additional "wait time" to give learners a chance to initiate, respond, and interact with others.

English language learners should be encouraged to continue to develop oral language skills in their first language and to use critical-thinking skills (and other oral language skills) in their first language to help them develop oral language in English. **Cognitive academic language proficiency** (CALP) develops better when the first language develops alongside the additional language.

When working with an English language learner in years 5–8, effective teachers provide continuing affirmation of their first language and opportunities for them to use their first language wherever possible. Effective teachers also help learners to make links between their use of written and oral language to ensure that both aspects of their language develop together. Teaching approaches such as shared and guided reading and writing and experienced-based learning support these very close links between reading, writing, and oral language. These links are further supported by the use of manipulative materials (for example, magnetic letters, picture cards and labels, and board games), audio materials, and digital media.

While much of the information in *Effective Literacy Practice in Years 5 to 8* applies as much to English language learners as it does to native speakers of English, it's especially important for English language learners to be given a range of models of oral language and to be supported by explicit teaching of vocabulary and grammar. (See *Oral Language in Years 4–8* [forthcoming] and *Expanding Oral Language in the Classroom* [van Hees, 2007].)

The oral language progression

The oral language progression that follows is set out in two matrices. The first matrix (output) indicates the **verbal** and **non-verbal language** that learners are likely to produce at the first four stages of the ELLP (Foundation Stage to Stage 3). Learners may produce only a selection of the suggested output at any one time, and whether what they say is appropriate or not will depend on the context and the purpose for speaking.

The second matrix (input) lists what learners at the first four stages are likely to understand of what they hear with varying levels of support. At the early stages, processing all aspects of spoken language at the same time is a significant challenge because the listener can't review spoken language unless it's recorded or repeated. Teachers can use this matrix to help them to speak appropriately so that learners at each stage can understand them. Teachers can support learners to increase their comprehension of input by **elaborating on** or expanding oral text.

Output and input levels should not be seen as parallel because, for most learners of a new language, receptive understanding is usually ahead of production for quite a long time (as noted in the introductory booklet on pages 5 and 15.).

For exemplars of oral language at the various stages, please see the accompanying DVD *Oral Language Exemplars for the English Language Learning Progressions*.



The oral language matrix: output

	Interpersonal context	Content	Delivery	Non-verbal responses	Language structures
	The learner may:				
Foundation Stage	 respond in face-to-face social or curriculum contexts respond with a mixture of their first language and English participate in limited interactions in pair, small-group, and whole-class contexts 	 say a few words in English give a formulaic but appropriate response use a gesture or facial expression to indicate that they do or don't understand remain silent or give an inappropriate response 	 not respond at all or pause for a long time before responding have pronunciation that is strongly influenced by their first language 	 respond with a relevant action, gesture, or facial expression respond with silence, which may indicate respect for the speaker, a lack of comprehension, or a lack of confidence 	 say single words echo phrases that they hear respond in their first language
Stage I	 respond with a mixture of their first language and English participate in limited interactions in pair, small-group, and whole-class contexts 	 retell the main ideas or messages from their reading or listening and present one or two ideas use a gesture, facial expression, or phrase to indicate that they do or don't understand initiate communication (e.g., by making requests or comments or by offering information) 	 pause and hesitate when speaking make some distinctions between minimal pairs in English (e.g., "pin" and "bin", "ship" and "sheep") have pronunciation that shows features of their first language 	 follow an instruction or complete a task respond with silence, which may indicate respect for the speaker, a lack of comprehension, or a lack of confidence 	 use mostly high-frequency words and leave out structural words use non-standard vocabulary and sentence structures use the subject-verb-object structure if the have had a chance to plan what they are going to say
orage c	 respond in an appropriate or relevant way for the audience and the purpose for communicating participate in different interactive group situations, such as pairs, groups, and whole-class discussions use English confidently and appropriately in a range of situations 	 ask questions, give instructions, negotiate disagreements, buy something in a shop, arrange appointments, or explain a problem 	 use a larger vocabulary and give detailed responses speak fluently, with occasional pauses and hesitation pronounce most words in a way that is usually clear to the listener, although they may retain some features of their first language make distinctions between minimal pairs in English (e.g., "pin" and "bin", "ship" and "sheep") 	- begin to make use of non-verbal features of the English language	 include structural vocabulary to produce far coherent and accurate standard English rely less on formulaic chunks and use more independently generated language structure
Stage 3	 respond in a way that is appropriate or relevant for the audience and the purpose for communicating choose appropriate vocabulary (e.g., making distinctions between technical, formal, and informal vocabulary) speak in a variety of contexts. 	 take turns, initiate conversations, and talk for a long time, both when they have had time to plan what they will say and when they speak spontaneously use language devices (e.g., puns and irony) appropriately for effect. 	 pronounce words so that the listener can usually understand them easily (although depending on the speaker's age and other factors, their pronunciation may retain some features of their first language). 	 consciously choose non-verbal features of the English language to use in their own communication. 	 use increasingly varied and complex langual structures in standard English, with few inaccuracies use features of natural spoken language (e. saying "coming" instead of "I am coming").



The oral language matrix: input

	Interpersonal context	Content	Delivery	Language structures	First-language support
		The learner needs:			
Foundation Stage	 language use in face-to-face contexts, often with support from pictures or objects limited interactions in pairs (student to student and student to teacher) limited interactions in small-group contexts limited interactions in whole-class contexts 	 basic concepts expressed in simple English (e.g., colours, shapes, time, dates, numbers, body parts, feelings) some basic instructions and simple questions models of different types of oral texts (see English Language Intensive Programme Years 7–13 Resource and Supporting English Language Learning in Primary Schools) words that are significant to or for them 	 slow and clear speech, using simple language direct address, with key words repeated often gestures and facial expressions that accompany simple instructions, information, or questions 	 individual words and some short chunks of language (formulaic chunks) 	 extensive first-language support (e.g., through bilingual helpers or bilingual picture dictionaries and first-language texts)
Stage 1	 limited interactions in pairs (student to student and student to teacher) limited interactions in small-group contexts limited interactions in whole-class contexts 	 curriculum content that reflects what their peers are learning in mainstream classes simple, repetitive texts, such as songs, rhymes, poems, and raps one or two clusters of ideas in familiar curriculum and social contexts carefully scaffolded texts in unfamiliar curriculum contexts simple oral texts, which may be presented on CDs, CD-ROMs, or DVDs, (e.g., the CD Junior Journal 34 and 35) 	 the meaning of gestures, facial expressions, and changes in volume or tone slow and clear speech, using longer phrases of simple language, with key ideas repeated standard New Zealand English, including slang and idioms that are limited and/or explained 	 simple sentences and longer common phrases short passages of natural speech, such as in conversations and instructions 	 extensive first-language support (e.g., through bilingual helpers or bilingual picture dictionaries and first-language texts)
Stage 2	 interactions in pairs (student to student and student to teacher) interactions in small-group contexts interactions in whole-class contexts interactions through extended speech (e.g., listening to a debate) 	 curriculum content that reflects what their peers are learning in mainstream classes some commonly used colloquial expressions and some Māori words and phrases extended speech in familiar curriculum and social contexts extended speech in unfamiliar contexts with support oral texts, which may be presented on CDs, CD-ROMs, or DVDs 	 short passages of standard New Zealand English in a range of accents, spoken at a natural speed extended speech that allows pauses for them to process what they have heard the meaning of non-verbal language features (body language and prosodic features) 	 some complex sentences complete and incomplete sentences 	 continued first-language support wherever possible, from bilingual helpers, bilingual dictionaries, and first-language texts
Stage 3	 extended passages of natural speech multiple speakers in interactive contexts (e.g., a group or panel discussion). 	 a wide range of curriculum and social content extended passages of natural speech in familiar and unfamiliar curriculum and social contexts extended oral texts, which may be presented on CDs, CD-ROMs, or DVDs (e.g., the Choices audiotape <i>Danger!</i>) figurative language, as long as it is clearly defined and explained (e.g., puns and metaphors). 	 a range of accents, including those of speakers for whom English is an additional language the purpose and effect of non-verbal language features both standard and colloquial language language spoken at a natural pace. 	 connected text with several ideas or text sequences longer passages of speech spoken at a natural pace and without planned pauses (e.g., talks by visiting speakers). 	 continued first-language support wherever possible, from bilingual helpers, bilingual dictionaries, and first-language texts.

Reading



Learning to read in a new language is different from learning to read in a first language, and it's important to have specific knowledge about the differences in order to teach English language learners effectively.

For learners in years 5–8 who have had interrupted or no formal education in their own language or in English, it will be especially important to establish and consolidate skills and knowledge for learning to read and then reading to learn. Learners who have had formal education in years 1–4 will already have gained some of these skills and knowledge.

Many young English language learners will have developed and be able to draw on concepts about print in their first language. However, text in their first language may be significantly different from text in English. For example, the script of their first language may be read in a different direction (right to left) or in vertical columns. Beginners, therefore, may need explicit instruction about how to approach books in English, in addition to information about how to **decode** in a different script or about different letter—sound relationships if their first language is in the same script as English.

English language learners will often have come from countries and cultures that are significantly different from New Zealand and so will need their knowledge of the unfamiliar culture and concepts built up through reading. At the same time, it's also important to use fictional and factual reading materials that include contexts and concepts that will be familiar to them.

Levels of text complexity

As a learner makes progress in reading (either in additional or first languages), they're able to comprehend increasingly complex texts. It's important for teachers to be able to recognise what makes a reading text easy or difficult for a particular learner so that they can choose the right text for that learner. There are many aspects of texts that may be considered when determining their level of complexity, including topic, vocabulary, sentence length and construction, **cohesion**, layout, length, and support from illustrations.

One system of text levelling (used in the Ready to Read series) is the colour wheel. There are suggested levels for shared, guided, and independent reading printed on the colour wheel on the back of Ready to Read books. The colour wheel is divided into nine colour segments that indicate a gradient of complexity, beginning with Magenta (the emergent level), which is followed by Red, Yellow, Blue, and Green (the early levels), and Orange, Turquoise, Purple, and Gold (the fluency levels). Each text's colour wheel level is determined by considering a wide range of features, such as the amount of text, the vocabulary, the support from illustrations, the complexity of the sentences, the number of characters, the familiarity of the context, the text structure, the layout, and so on. Ready to Read books are used mainly by junior classes in primary schools.

There are also a number of other ways to determine the complexity of a text. Many of these involve analysis of vocabulary, for example, the Elley Noun Count, which is used to assign "reading age" levels to *School Journal* texts.

What makes a text easy or difficult for a learner?

Most of these methods analyse text features that are relevant for English language learners. However, there are aspects of these interpretations of complexity that are inappropriate for these learners (such as the assumption that a very simple text must be for a very young reader). Teachers also need to consider some other text features, for example, idioms and other kinds of colloquial language, which may be difficult for an English language learner.

Making the most of a text

When teachers carefully choose a text, build on learners' experiences linked to the text, and engage in meaningful conversations about the concepts in the text, learners are able to engage more purposefully in building their understanding and their knowledge of new structures and vocabulary. It's important to draw specific attention to text features in a deliberate and explicit way when teaching English language learners how to read in English.

Teachers need to plan the steps in reading instruction carefully to ensure that pre-reading, during-reading, and after-reading activities are appropriate and effective. English language learners need to be able to respond thoughtfully and to be actively engaged in a range of text-based experiences. Pre-reading instruction and activities are particularly important for English language learners as they can help to activate the learners' prior knowledge, not only of the topic but also of the relevant vocabulary. Pre-reading instruction also enables teachers to highlight potential language difficulties. Elaborating on meaning in a text by providing supplementary visuals or explanations can often increase comprehension for learners.

Reading for different purposes

Reading a text to gain information or for other curriculum purposes requires a different approach from reading for personal interest or recreation. Within any curriculum area, learners are required to read different types of texts for different purposes, especially as they progress through curriculum levels. The different ways of reading texts for different purposes need to be explicitly taught. Teachers can find guidance on how to foster reading for personal interest, how to approach "reading to learn", and how to teach reading comprehension in the publications listed on page 87.

Text-processing strategies

Effective readers, including English language learners, decode, make meaning, and think critically.

Right from the start of learning to read in English, learners should focus on the three key aspects of reading: decoding, making meaning, and thinking critically (see *Effective Literacy Practice in Years 5 to 8*, page 25). These aspects need to be integrated when learners are reading for a purpose. Decoding in itself is not reading, so if a learner is able to decode a text but can't read for meaning, they can't yet read. In order to read effectively and efficiently, English language learners need a repertoire of reading processing strategies. They need to be able to attend and search, predict, cross-check, confirm, and self-correct (see *Effective Literacy Practice in Years 5 to 8*, pages 36–37). Learners who have limited control of the strategies may sometimes apply a processing strategy in a way that is not appropriate for their reading purpose. For example, they may sound out every single word when their purpose for reading is to gain a general understanding of the main ideas in the text.

By the end of the Foundation Stage, learners will be able to decode and make meaning from simple texts, and they will use critical-thinking skills appropriate to their age. They're likely to rely on support through their first language to aid their comprehension.

Learners at the end of Stages 1 and 2 will have developed the ability to gain meaning and identify the main ideas of phrases rather than just individual words. They will have gradually developed confidence, fluency, and depth of comprehension as they read increasingly complex texts in an increasing variety of contexts. They will master a wider range of vocabulary and gain an understanding of increasingly complex language structures.

At Stage 3, the learners will show much greater proficiency in all aspects of reading. They will decode text fluently, sometimes pausing to use strategies such as inferring the meaning of an unknown word from the context or consulting a dictionary. They will develop ways to gain more meaning from text, for example, by distinguishing between facts and opinions. They will think more critically about texts, for example, to consider how the text constructs the world or why it uses irony.

English language learners who have literacy skills in their first language should be encouraged to continue reading in their first language and to use critical-thinking skills (and other skills used for reading) in their first language in order to better access and process concepts in English. Cognitive academic language proficiency (CALP) develops better when the first language develops alongside the additional language.

English language learners need access to dictionaries and reading materials in their first language, and they need encouragement to think and talk in their first language about new ideas. They also need texts in English about culturally familiar topics as well as about less familiar topics.

Drawing on sources of information

Learners need to draw on various sources of information in order to make sense of what they read. They draw on:

- their prior knowledge, including their background knowledge and experience and their literacy-related knowledge;
- visual and grapho-phonic sources of information in the text, using knowledge about printed text (and especially about the relationship between particular written shapes and spoken sounds);
- syntactic sources of information in the text (using their knowledge about the structure of the English language);
- semantic sources of information in the text (using their knowledge of the meanings of words and images).

(See Effective Literacy Practice in Years 5 to 8, pages 30–31.)

Learners need to be able to draw on, integrate, and co-ordinate information from these sources simultaneously in order to decode and make meaning from text.

When a learner has limited prior experience of a context or lacks specific knowledge of a concept, they may have difficulty in reading texts on some topics. They may rely heavily on one source of information (for example, their grapho-phonic knowledge or their prior experiences) without fully understanding the text. For example, a recent immigrant from an urban Asian background may have difficulty in making sense of a text about sheep shearing in Central Otago. On the other hand, when reading about a topic they are very familiar with, a learner may rely on their background knowledge to make sense of the text rather than fully comprehending it.

Factors affecting progress

A learner's level of literacy in their first language strongly influences their rate of progress in reading in English. English language learners develop proficiency in reading at very different rates. There are many factors that affect the starting point for learners and that have a strong influence on their rates of progress. Perhaps the most important factor, especially for learners beyond the first two or three years of schooling, is the level of literacy that they have attained in their first language. Learners who have had no previous formal education and who can't read or write in their first language will take much longer to learn written English than learners who are literate in their first language. The older an English language learner is when they begin schooling, the greater and more noticeable the gap will be between them and their native-speaker peers and the greater their need will be for intensive, long-term support.

Assessing and reporting on reading

Judgments about progress can only be made over time and based on a variety of assessment methods. The primary purpose of assessment is to improve students' learning and teachers' teaching. By focusing on giving useful feedback (a key component of formative assessment) throughout the learning process, teachers can work with their English language learners to close the gap between their current performance and what is expected of their native-speaker peers. A teacher can assess and report on a learner's progress in reading by using standardised tests conducted at regular intervals and by making informal judgments about the learner's comprehension of reading texts at different levels of complexity. It's unwise to make broad judgments about "reading ages" or "reading levels" based on the occasional use of a reading assessment tool. Reading proficiency is influenced by many factors (such as the learner's familiarity with the content of the texts, the cultural knowledge required to understand the texts, the quality of the teacher's scaffolding, and the learner's motivation). A single assessment provides only a snapshot of a learner's proficiency in relation to the task at the time, although it may also indicate areas of strength and weakness in reading.

Making decisions about a learner's progress is complex because it requires ongoing diagnostic assessment to gain information about what a learner needs, integrated with summative assessments that define a point the learner has reached. Assessment of reading development should include making informal observations about the learner's attitudes and approaches to both extensive reading and reading for deeper understanding, how much reading they are doing, their ability to choose appropriate reading materials for different purposes, and their awareness of reading strategies. For further information on reading assessment, see the ESOL Progress Assessment Guidelines.

The reading progression

The following matrix gives a broad overview of the features of texts that are suitable for learners at the Foundation Stage and Stages 1–3 of the ELLP. There is no matrix provided to indicate reading behaviours at the various stages because the interplay between the level of complexity of a text, factors affecting text difficulty for individual learners, and learners' text-processing skills is too complex to be presented in this way. A learner will be able to read more complex texts when they receive a lot of support from the teacher, already know something about and are interested in what they are reading, and feel confident. The same learner will cope with reading less complex texts when they are reading independently, have little background knowledge, feel insecure, and/or are not very interested in the text.

The matrix is indicative only; it is not a complete inventory of text features, and some features of later-stage texts may occur in texts at earlier stages.



The reading matrix

	Topic development	Language structures	Vocabulary	Layout	Examples can be found on:
Foundation Stage	 Texts are very short. They contain one or two simple ideas and use a lot of repetition. 	 Texts contain single words or short sentences, usually in the subject– verb–object order. 	 Texts use repeated high-frequency words and some words that are lower frequency and topic-specific and that are strongly supported by the context. 	 Texts have only a few words per page and are well supported by illustrations. 	– pages 22–23
Stage 1	 Texts are short and often present ideas in a simple sequence. 	 Texts contain simple and compound sentences with a variety of sentence beginnings. There are usually no more than two clauses per sentence. 	 Texts use varied high-frequency words and some words that are lower frequency and topic-specific and that are strongly supported by the context. 	 Texts have about three sentences per page and are well supported by illustrations. 	- pages 24-31
Stage 2	 Topics are developed in more depth and assume more background knowledge. Text types are more varied: they may be reports, arguments, procedures, explanations, recounts, or mixtures of these. 	 Texts contain simple, compound, and some complex sentences. Sentences are sometimes expanded with prepositional phrases or other structures. 	 Texts use varied high-frequency words and some words that are lower frequency and topic-specific or technical and that should be clear from the context. 	 Texts have several sentences or short paragraphs per page and may be supported by illustrations. 	- pages 30-35
Stage 3	 Topics are developed to more complex levels in a variety of ways, using connectives to signal the relationship of ideas, e.g., cause and effect or sequence. Texts may interweave more than one text type. Comprehension requires more inference. 	Texts contain a variety of sentence types, some of which may be more complex. They may include passive constructions and direct speech.	 Texts use some lower-frequency and technical words that are not easy to infer from the context. They may use some idiomatic language. 	 Texts are arranged in paragraphs and may be supported by diagrams, illustrations, or photographs. 	- pages 34-41



Sample texts for reading

The following progression of sample texts is arranged according to the stages of the matrix but is further divided into Foundation, 1A, 1B, 1C, 1D/2A, 2B, 2C/3A, 3B, 3C, and 3D/4A Stages. There is some overlap between the stages, as indicated by the labels 1D/2A, 2C/3A, and 3D/4A. Each text is analysed in terms of its topic development, language structures, vocabulary, and layout.

The analyses include vocabulary tables, which indicate the percentage of high- and low-frequency words that are found in each text. (Note that the vocabulary tables do not include the title and refer only to the words in the excerpt given, not to all the words in the whole text.) High-frequency words are words that occur often in oral and written text. Low-frequency words are those that occur less often. Some topic words are high frequency, for example, "wind" and "sun", and some are low frequency, for example, "battery". Most words in a simple text are found in a list of the first thousand high-frequency words. Many words in a complex text are found in an academic word list or are not in the lists. (See pages 44–45 and 54–55 in the introductory booklet for sources of the lists.) For further information about vocabulary, refer to the introductory booklet on pages 39–46.

The vocabulary analysis tables³ include two types of percentages. They give the percentages for the number of running words (all of the words that occur in the text) and the percentages for the number of word types (different words). For example, "I bought some milk and eggs. Jane bought some eggs and some bread" has thirteen words but only eight word types because "bought", "some", "eggs", and "and" are repeated. Simple texts generally have a lower ratio of word types to running words because they use more repetition.

The vocabulary analysis program used in ELLP is available online at www.vuw.ac.nz/lals/staff/paul-nation/RANGE.zip. Note that vocabulary analyses may count running words in different ways, for example, when counting contractions such as "I've" or when counting numbers or dates.

Foundation Stage

The following sample text is at the Foundation Stage because it is short and highly repetitive – only one word changes per page. The text contains simple sentences.

Texts at the Foundation Stage tend to have the following characteristics:

- only a few words per page;
- good support from illustrations;
- lots of repetition;
- use of high-frequency words and only a few topic words;
- very little idiomatic language;
- use of single words and/or short, simple sentences.

Other examples of texts at the Foundation Stage include those found at the emergent level of the colour wheel in the Ready to Read series books and their commercially published equivalents.⁴

Sample text

Text: Tu'akoi, Feana (2000). Going to the River. Ready to Read series.

Wellington: Learning Media.

Topic: Some animals go to the river and run away when the lion comes.

Text type: Narrative

Audience: An emergent reader of any age

Topic development

The text is short, and the ideas are simple and repetitive. One character acts at a time. The actions are presented in sequence. The reader needs some background knowledge or needs to use inference to distinguish between prey and predator.

Language structures

The sentences are simple clauses (subject-verbobject). They are highly repetitive (only the first word changes until the last page).

The **verb phrases** are mostly in the third-personsingular present continuous form - is going.

There is an **imperative verb** repeated twice on the last page.

adjectives. (In grammatical terminology, a noun phrase can be a single word or a group of words that has a noun as the main part of the phrase and does not include a finite verb. For example, in the sentence "The fox loved children", "The fox" is a noun phrase and "children" is also a noun

The **noun phrases** are single nouns used as names for the animals – Zebra, Buffalo. There are no

Going to the River

Hippopotamus is going to the river.

Elephant is going to the river.

Zebra is going to the river.

Monkey is going to the river.

Buffalo is going to the river.

Lion is going to the river.

Run! Run! Run!

phrase.)

Teachers of years 7 and 8 can also find some texts at all ELLP levels in the Selections series and the English Language Intensive Programme Years 7–13 Resource.

Vocabulary

The text contains a limited range of vocabulary. Most words are high-frequency words, but there are some low-frequency nouns with meanings that are easy to infer from the illustrations. The text is very repetitive – only twelve different words are used in the forty-three-word text. Most of the words are phonologically easy to unpack and pronounce.

Vocabulary analysis

	Percentage of words in each list	Percentage of word types in each list
List One (first 1000 high-frequency words)	86%	50%
List Two (second 1000 high- frequency words)	4.7%	16.7%
List Three (academic word list)	0	0
Others (not in any list)	9.3%	33.3%
Total number	39 running words	12 word types

Text layout

There is one line of text per page, accompanied by an illustration that supports the meaning of the text.







Stage 1A

The following sample text is at Stage 1A because it has only one short sentence per page. The sentences are structurally repetitive and are simple, except for one compound sentence at the end.

Texts at Stage 1A tend to have the following characteristics:

- only one short sentence per page;
- good support from illustrations;
- repetition of language structures;
- use of high-frequency words and some topic words that are strongly supported by the context;
- very little idiomatic language;
- mainly simple sentences with only one clause.

Other examples of texts at Stage 1A include those found at Red on the colour wheel in the Ready to Read series books and their commercially published equivalents.

Sample text

Text: Meharry, Dot (2001). Going Fishing. Ready to Read series.

Wellington: Learning Media.

Topic: Preparing to go fishing

Text type: Recount

Audience: A very young reader (indicated by the use of the voice of the

young narrator and illustrations that attract young readers)

Topic development

The text is short, and the ideas are simple and repetitive. Each character acts twice. The actions are presented in sequence. The illustrations allow the reader to connect with the characters. The text describes the steps taken to prepare for an activity.

Language structures

The sentences are simple clauses (subject-verb-object) except for the last sentence, which is a compound sentence (two simple clauses joined with the **conjunction** and). The actions and structures are highly repetitive, but the subjects (*I*, Dad, my dog) and the objects (fishing lines, bait, net, and so on) vary.

Going Fishing

I get the fishing lines.

Dad gets the bait.

I get the net.

My dog gets the bucket.

Dad gets the lunch.

My dog gets in the car,

and we all go fishing.

The verb phrases are in the simple present. Three of the verb phrases are in the first-person singular or plural (get, go), and four are in the third-person singular (gets). Only three verbs (get, get in, 5 go) are used.

The noun phrases are single nouns (*Dad*), **subject pronouns** (*I*, *we*), or **determiners** and nouns (*the bait, my dog*). There are no adjectives.

⁵ "get in" is often classed as a phrasal verb and, because the meaning of "get" in "get in the car" is different from the meaning of "get" in the other instances in the text, it is listed as a separate verb.

Vocabulary

The text contains a limited range of vocabulary. Most words are high-frequency words, but there are some low-frequency nouns that are easy to infer from the context and illustrations, for example, fishing lines, bait. Most of the words are phonologically easy to unpack and pronounce.

Vocabulary analysis

	Percentage of words in each list	Percentage of word types in each list
List One (first 1000 high-frequency words)	87.9%	79%
List Two (second 1000 high- frequency words)	9.1%	15.8%
List Three (academic word list)	0%	0%
Others (not in any list)	3%	5.3%
Total number	33 running words	19 word types

Text layout

There is one line of text per page, accompanied by an illustration that supports the meaning of the text.







Stage 1B

The following sample text is at Stage 1B because it is fairly short and conceptually simple, with ideas presented in a simple sequence. The sentences are simple, compound, or complex, with repetitive structures.

Texts at Stage 1B tend to have the following characteristics:

- only a few short sentences per page;
- a variety of sentence beginnings;
- ideas presented in a simple sequence;
- good support from illustrations;
- use of high-frequency words and some topic words that are strongly supported by the context;
- use of simple or compound sentences.

Other examples of texts at Stage 1B include those found at the early levels on the colour wheel in the Ready to Read series books and their commercially published equivalents.

Sample text

Text: Meharry, Dot (2004).

Purr-fect! Ready to Read series.

Wellington: Learning Media.

Topic: A cat flatters a bird until the bird flies close enough to be caught.

Text type: Narrative

Audience: An early-stage reader

Topic development

The text is a classic fable with a moral, in which one character is flattered into becoming the victim of another. The reader needs to infer that the cat eats the bird at the end of the story.

Language structures

The text has a repetitive structure – the cat makes a statement, the bird acts, and the cat says, "Purr-fect." This sequence is repeated four times.

The sentence structures vary, ranging from simple to compound and complex. The reader needs to know the conventions for writing direct speech to recognise that a character is talking.

The text repeats the phrase *The bird was* pleased that the cat liked ...

Purr-fect!

One morning, a cat saw a bird in a tree. "Hello, bird," she said. "I like your song."

The bird was pleased that the cat liked his song. He sang for the cat.

"Purr-fect," said the cat. "And I like your feathers."

The bird was pleased that the cat liked his feathers. He flew closer to the cat and fluffed up his feathers for her to see.

"Purr-fect," said the cat. "And I like the way you fly." The bird was pleased that the cat liked his flying, so he flew round the cat.

"Purr-fect," said the cat. "But ... I wish I could fly like you." The bird was pleased that the cat wanted to fly like him. He flew down to the cat.

He sang his song. He fluffed up his feathers.

The cat jumped!

"Purr-fect," she said, and she washed her face.

The verb phrases are in the simple past tense in the narrative – flew, washed. There are some phrasal verbs – fluffed up. The verbs that are part of the direct speech are in the simple present – like, fly. Some complex verb phrases are included – wanted to fly. The verbs show what the bird and cat do (said, sang, flew, jumped) and how they feel (was pleased, liked).

The noun phrases relate to the central characters (*The bird, the cat*) and the attributes of each (*his song, his feathers, his flying, her face*). The masculine **pronoun** *he* and the feminine pronoun *she* are used, and the reader has to recognise which character each pronoun refers to.

Linking words are used to connect ideas – The bird was pleased that the cat liked his flying, so he flew round the cat.

Vocabulary

The word "Purr-fect" is very important to the story – it's a pun involving the words "purr" and "perfect". It's in the title, it's repeated throughout the book, and it starts the last sentence. Readers will need support in understanding the pun before reading.

The text contains mostly high-frequency words. Because it's repetitive, there's a low ratio of word types to running words. There are two words (*fluffed* and *Purr-fect*) that are not in the lists, but "perfect" is in List Two, and so "purr-fect" is analysed as such.


Vocabulary analysis

	Percentage of words in each list	Percentage of word types in each list
List One (first 1000 high-frequency words)	81.9%	85.7%
List Two (second 1000 high- frequency words)	16.7%	12.2%
List Three (academic word list)	0%	0%
Others (not in any list)	1.4%	2%
Total number	144 running words	49 word types

Text layout

The text is laid out with two to four short sentences on each page. The two characters are shown in the illustrations on each page – except for the last page, which shows a feather and the cat licking her lips to imply the fate of the bird.





Stage 1C

The following sample text is at Stage 1C because it is fairly short and the sentences are mostly simple or compound.

Texts at Stage 1C tend to have the following characteristics:

- about three sentences per page;
- a variety of sentence beginnings;
- ideas presented in a simple sequence;
- good support from illustrations;
- little repetition;
- use of high-frequency words and some lower-frequency, topic-specific words;
- use of simple and compound sentences.

Other examples of texts at Stage 1C include those found at the fluency levels on the colour wheel in the Ready to Read series books and their commercially published equivalents.

Sample text

Text: Quinn, Pat and Gaynor, Bill (1995). Wind Power. Ready to Read series.

Wellington: Learning Media.

Topic: The generation of electricity through wind power, using a wind

turbine

Text type: Explanation

Audience: A reader who wants to know about wind turbines

Topic development

The text begins with a personal description and then moves into the explanation. The narrator describes the location of the wind turbine, why it's there, what it looks like, and how it works. Although it is a personal account, the text is also technically accurate and informative. There is a diagram on the inside back cover.

Language structures

The sentences are sometimes simple, but these are often expanded through adverbial phrases of time, place, or manner – We love to walk up the hill behind our house. They are sometimes complex, with at least two clauses – It sounds like a windmill (main clause) as the blades twirl around (subordinate clause).

Wind Power

We love to walk up the hill behind our house.

You can see the whole city.

You can see right out to the ocean.

The wind blows there most of the time.

It blows the grass flat.

It's too windy for trees to grow.

At the top of the hill there is a big machine.

A wind turbine.

The turbine looks like a windmill.

It sounds like a windmill as the blades twirl around.

Swoosh! Swoosh! Swoosh!

The wind blows the blades around.

The blades turn the generator.

The generator makes electricity.

And we use electricity every day,

for all kinds of things ...

There is also a sentence fragment (*A wind turbine*), which is used to name the big machine. The sentences are sometimes structurally repetitive.

The verb phrases are mostly simple, with action in the simple present. Mainly action verbs (*blows*, *turn*) or **sensory verbs** (*love*, *sounds*) are used.

The noun phrases are fairly simple – *trees* (noun), *a windmill* (a determiner and a noun), *the whole city* (a determiner, an adjective, and a noun). First- or second-person pronouns (*We, You*) and third-person pronouns (*It*) are used. There are some pronouns that are used close to the noun they refer to – *The wind ... It, The turbine ... It.*

Vocabulary

The text contains a high percentage of relatively high-frequency words (within the first 1000 words) and a few words beyond the first 1000, for example, *whole, ocean, Swoosh.* There is a significant number of technical words related to the topic (ten word types). These technical words are supported by large, clear illustrations and by the context.

Vocabulary analysis


	Percentage of words in each list	Percentage of word types in each list
List One (first 1000 high-frequency words)	81.6%	83.1%
List Two (second 1000 high- frequency words)	7.8%	10%
List Three (academic word list)	0%	0%
Others (not in any list)	10.7%	8.5%
Total number	103 running words	59 word types

Text layout

Large, brightly coloured illustrations support the printed text. They also support exploration of meaning beyond the text. The book uses a relatively small font and generous line spacing.







Stage 1D/2A

The following sample text is at Stage 1D/2A because the ideas are presented in clear stages and it contains expanded sentences.

Texts at Stage 1D/2A tend to have the following characteristics:

- around three or more sentences per page;
- little repetition;
- support from illustrations;
- use of high-frequency words and some lower-frequency, technical, or topic words;
- use of simple, compound, and some complex sentences;
- sentences that are expanded with prepositional phrases or other structures.

Other examples of texts at Stage 1D/2A include those found at the fluency levels of the colour wheel in the Ready to Read series books and their commercially published equivalents.

Sample text

Extract: Aiono-Iosefa, Sarona (2003). White Sunday in Sāmoa. Ready to Read series. Wellington: Learning Media, pages 4–5.

Topic: A religious celebration important in Sāmoan culture

Text type: Explanation and recount

Audience: Younger readers – the text is simply written, from a child's

perspective

Topic development

The topic develops through preparation for the event. The present preparation and the future event (White Sunday) are interwoven.

Language structures

The sentences are mostly simple clauses (subject-verb[-object]) or compound sentences (two simple clauses joined with a conjunction). There is a variety of sentence beginnings and there is no repetition of whole or part sentences.

Many of the verb phrases are in the simple present – practises, falls asleep. Some are in the future – will be, will sing. There is also use of **modal verbs** that imply obligation – must practise.

White Sunday in Sāmoa

White Sunday will be a very special day. The children all have a Bible verse to say, and they will sing hymns together. They must practise hard.

Tafu practises his Bible verse. It takes ages for everyone to have their turn.
Tafu falls asleep!
So does his best friend.

The noun phrases are mainly simple, consisting of a single noun or a determiner and a noun – *Tafu*, *The children*. Some are more complex, consisting of a determiner, an **intensifier**, an adjective, and

a noun – a very special day. Some pronouns are used close to the noun they refer to – The children ... they ... They. There are also some pronouns with no direct **referent**, for example, It, which refers to the process of taking turns to practise.

Vocabulary

The text contains mainly high-frequency vocabulary, but there is significant number of lower-frequency, topic-specific words – *Bible verse*, *hymns*, *practise*.


Vocabulary analysis

	Percentage of words in each list	Percentage of word types in each list
List One (first 1000 high-frequency words)	79.6%	82.5%
List Two (second 1000 high- frequency words)	10.2%	10%
List Three (academic word list)	0%	0%
Others (not in any list)	10.2%	7.5%
Total number	45 running words	40 word types

Text layout

The book has two or three sentences per page. The text and photographs are interdependent and complementary.





Stage 2B

The following sample text is at Stage 2B because it uses varied kinds of sentences that are often expanded.

Texts at Stage 2B tend to have the following characteristics:

- several sentences per page;
- little repetition;
- some illustrations;
- use of varied high-frequency words and some technical or topic words;
- topics that are developed in depth or that assume background knowledge;
- use of simple, compound, and complex sentences;
- sentences that are expanded with prepositional phrases or other structures.

Other examples of texts at Stage 2B include those found at the late fluency levels on the colour wheel in the Ready to Read series books, in the *Junior Journal*, and in Part 1 of the *School Journal*.

Sample text

Extract: Meharry, Dot (2002). "Breakfast in the Bus". School Journal, Part 1 Number 4, 2002. Wellington: Learning Media, pages 27–28.

Topic: A dog swallowing a hearing aid

Text type: Narrative

Audience: A young reader

Topic development

The characters and setting are introduced, and then much of the action is conveyed through dialogue.

Breakfast in the Bus

One night, Grandad arrived in his house bus. He parked it on our lawn. I woke up in the morning, and there it was.

I had breakfast in the bus with Grandad. My dog, Five, wanted to have breakfast in the bus, too.

"You can't come in," said Grandad. "This house bus is for people, not dogs."

Five howled and howled.

"Oh, all right, then," said Grandad. Five jumped in and sat under Grandad's table.

I gave Five a piece of toast. He licked my hand. He liked toast.

Grandad couldn't hear very well. Every morning, he put his hearing aid in his right ear.

"That's better," he would say. "Now I can hear the birds."

But this morning, he was having trouble with the hearing aid.

"I can't hear the birds very well this morning," he said. "The battery must be flat."

He pulled the hearing aid out of his ear and looked at it. Suddenly, it slipped out of his hands.

"I'll get it, Grandad," I said.

I got down under the table with Five. I looked and looked for the hearing aid. Five wagged his tail. He licked my hand.

"You didn't," I whispered.

Five licked my hand again.

"You really swallowed the hearing aid?" I asked.

Language structures

There are various types of sentences, including statements and direct speech, and they vary widely in how they begin. They are mostly simple clauses (subject-verb[-object]) or compound sentences (consisting of two simple clauses joined with "and" – I woke up in the morning, and there it was). The sentences are sometimes expanded with prepositional phrases (I had breakfast in the bus with Grandad) or with adverbial phrases (But this morning, ...). They do not use repetitive structures. They include conventions for signalling direct speech.

The verb phrases include a variety of tenses and verb forms. They are sometimes simple (arrived, howled), but are often complex (wanted to have). Some phrasal verbs are used, for example, woke up.

The noun phrases are almost all simple – *breakfast, My dog, toast*. Pronouns are sometimes distant from the original noun that they refer to – *Grandad couldn't hear very well ... He pulled the hearing aid out ...*

Vocabulary

The text contains a high percentage of high-frequency vocabulary and everyday words linked to common experiences. The text requires the background knowledge that because the first letter of the word *Five* is capitalised in the middle of sentences, it is being used as a name (of a dog), and that an animal, like a person, can be referred to as he or she.

Vocabulary analysis

	Percentage of words in each list	Percentage of word types in each list
List One (first 1000 high-frequency words)	79.9%	78%
List Two (second 1000 high- frequency words)	7.7%	12%
List Three (academic word list)	2.4%	1%
Others (not in any list)	10.1%	9%
Total number	209 running words	100 word types

Text layout

The text dominates the pages, and there are very stylised illustrations. The images only marginally support comprehension.





Stage 2C/3A

The following sample text is at Stage 2C/3A. It describes and explains a technical process. The sentences are mostly compound or complex.

Texts at Stage 2C/3A tend to have the following characteristics:

- ideas arranged into paragraphs;
- support from diagrams, illustrations, or photographs;
- topics that are developed in depth, using linking words to connect ideas;
- varied high-frequency words and some technical or topic words that are not easy to infer from the context;
- simple, compound, or complex sentences, sometimes containing passive constructions or direct speech.

Other examples of texts at Stage 2C/3A include those found in the *Junior Journal* or in parts 1 and 2 of the *School Journal*.

Sample text

Extract: Gibbison, Sue (2003). "Moving Old Houses". Junior Journal 28.

Wellington: Learning Media, page 17.

Topic: Explaining how a house is moved to a new location

Text type: Explanation

Audience: A reader of any age

Topic development

The topic is developed with a question (as a heading at the top), which is answered in the text below. The text preceding this excerpt answers the questions "Where do the old houses come from?" and "Why do people move old houses instead of building new ones?" This section of the text explains how the old houses are moved.

Language structures

The sentences are mostly complex, for example, Then it is joined together again (main clause) when all the pieces get to the new section (subordinate clause), or compound complex (If a house is too wide for the road, it can be cut in half or thirds and moved in pieces).

Moving Old Houses

Wouldn't a house get damaged from being loaded on and off trucks?

Houses built from wood are very flexible and can bend quite a lot. If a house is too wide for the road, it can be cut in half or thirds and moved in pieces. Then it is joined together again when all the pieces get to the new section.

Sometimes there are accidents, and windows get broken or parts of a house fall off. These things are fixed up when the house is safely on its new piles. Fireplaces are always taken out before the house is moved. They are put back again when it's on its new section. Adverbial phrases indicate the sequence of events (then, when ..., before ...) and conditional events (Sometimes, always). There is **ellipsis** of **relative pronouns** and verbs – Houses [that are] built from wood.

The verb phrases are often complex – *is joined together*. They include passive constructions – *can be cut in half, is joined, are fixed up.* Phrasal verbs are also included – *are fixed up, are taken out.*

The noun phrases include very few adjectives. The determiners *a* (indefinite **article**) and *the* (definite article) are used to indicate nouns that are generic (*a house*) and specific (*the house*). Some pronouns are distant from the nouns that they refer to – *Fireplaces* ... *They*.

Vocabulary

The text contains a significant number of high-frequency words, many of them repeated, and some lower-frequency words that are explained in the text – *flexible and can bend quite a lot*. There is some technical vocabulary (*piles*), with no clear context clues to help the reader infer the meaning.

Vocabulary analysis

	Percentage of words in each list	Percentage of word types in each list
List One (first 1000 high-frequency words)	90.1%	85.7%
List Two (second 1000 high- frequency words)	5.4%	8.6%
List Three (academic word list)	2.7%	2.9%
Others (not in any list)	1.8%	2.9%
Total number	111 running words	70 word types

Text layout

The article is laid out with a photograph at the top of each page, followed by a question that is used as a heading, which is answered by the text below it. The images aid comprehension.



Stage 3B

The following sample text is at Stage 3B because it contains compound and complex sentences. It requires some background knowledge and inference to understand what's happening.

Texts at Stage 3B tend to have the following characteristics:

- ideas arranged into paragraphs;
- support from diagrams,
 illustrations, or photographs;
- topics that are developed in depth, using linking words to connect ideas;
- some technical or topic words that are not easy to infer from the context;
- some idiomatic language;
- long sentences;
- simple, compound, or complex sentences, sometimes containing passive constructions or direct speech.

Other examples of texts at Stage 3B include those found in parts 1 and 2 of the *School Journal*.

Sample text

Extract: Hart, John (2003). "Mussel Time". School Journal, Part 3 Number 1, 2003. Wellington: Learning Media, page 9.

Topic: Cooking mussels at school for lunch

Text type: Recount

Audience: Primary or secondary school students, particularly those who have a strong interest in the cultural context

Topic development

The text is an excerpt from a narrative about cooking and eating mussels. This part goes into some detail about the cooking and serving process. The reader needs to use inference to understand the last paragraph (that is, the boys are about to say grace before eating).

Mussel Time

Longosai keeps gently stirring the mussels to make sure that the ones on the bottom don't open too much and that the ones on top are being cooked. If they're cooked for too long, they become chewy, and that's not how the boys like their kai. The mussels must be soft, hot, tender, and dripping with coconut cream.

"Mmm, I could stand here all day smelling this beautiful, sweet kai," jokes Longosai, "but if I do, there'll be no flavour left in the mussels!"

The coconut cream starts to simmer – and the mussels begin to open. When all the shells are open, it's time for action.

"Over here with the tray and serving tongs, chefs," calls Longosai.

"Three for me, one for you two," teases Filimone as he helps lift the mussels out of the pot.

When the tray is loaded, the boys carry it to the staffroom balcony. They've invited a special guest to share their meal – Mrs Howe, the principal. They've chosen her because of her love for the schoolchildren and because her presence gives honour to the occasion.

"Quiet, please," whispers Painga.

"Heads down and arms off the table."

Language structures

The sentences use a variety of structures, including compound (*The coconut cream starts to simmer – and the mussels begin to open*) and complex (*When all the shells are open*, [subordinate clause] *it's time for action* [main clause]).

The verb phrases are complex and include adverbs (*keeps gently stirring*), present perfect verb forms (*They've invited*), and modal verbs (*must be*). Present verb forms invite the reader into the immediacy of the occasion (*jokes, starts*), and a variety of alternatives to "says" build the mood (*jokes, calls, teases, whispers*). Contracted verb forms reduce the formality of the text – *They've*.

The noun phrases are often complex (the ones on the bottom, all the shells) and include adjectives (this beautiful, sweet kai).

Cohesion involves some words being substituted for nouns (the ones [mussels]), some ellipsis characteristic of informal spoken language ([Put your] Heads down and [take your] arms off the table), and pronouns that are sometimes distant from the nouns they refer to – the mussels ... they're.

Vocabulary

The text contains a high percentage of high-frequency vocabulary but also some lower-frequency vocabulary – *balcony*. Vocabulary associated with cooking is used – *cooked*, *chewy*, *kai*, *soft*, *hot*. There are also some colloquial expressions (*time for action*) that help establish the informal tone of the text.

Vocabulary analysis

	Percentage of words in each list	Percentage of word types in each list
List One (first 1000 high-frequency words)	74.4%	68.3%
List Two (second 1000 high- frequency words)	9.7%	13%
List Three (academic word list)	0.5%	0.8%
Others (not in any list)	15.4%	17.9%
Total number	195 running words	123 word types

Text layout

The photographs complement the text and create a picture of the participants and their actions.



Stage 3C

The following sample text is at Stage 3C because it is a mixture of text types and uses a large amount of technical or topic vocabulary. The sentences are mostly compound or complex.

Texts at Stage 3C tend to have the following characteristics:

- ideas arranged into paragraphs;
- support from diagrams, illustrations, or photographs;
- topics that are developed in depth, using linking words to connect ideas, and more than one text type;
- sentences that require inference to understand the ideas;
- some lower-frequency, technical, or topic-specific words that are not easy to infer from the context;
- some idiomatic language;
- long sentences;
- simple, compound, or complex sentences, sometimes containing passive constructions or direct speech.

Other examples of texts at Stage 3C include many of those found in parts 2 and 3 of the *School Journal*.

Sample text

Extract: Lilleby, Maggie (2001). *Paddle Power*. School Journal Story Library series. Wellington: Learning Media, pages 4 and 9.

Topic: Sea kayaking

Text type: Description and recount

Audience: Readers who enjoy sport or

adventure

Topic development

Most of the book this text is taken from is a factual description of kayak design, interwoven with the "core" text of Brett and Valerie preparing for and going sea kayaking. Both text types develop the theme of sea kayaking. The inclusion of Brett and Valerie makes the text more personal and helps to engage the reader.

Paddle Power

A kayak is a long, narrow boat specially designed for sea travel.

Its shape (wide in the middle and narrow at the ends) makes it stable in rough water. But if it does tip over, water can be emptied out of the cockpits using a bilge pump.

A traditional kayak is made from a light, wooden frame covered with sealskin, with a hole in the middle where the paddler sits. For centuries, the Inuit people of Greenland, North America, and Canada used this kind of kayak for fishing and sealing.

A modern kayak is usually made of fibreglass, Kevlar (a woven fabric that is stronger than fibreglass), or plastic. It can be a single (for one person) or a double (for two people). In a double kayak, each person sits in a separate cockpit, one at the front and one at the back.

...

In the narrow tunnel, the waves are much stronger. Water smashes against the walls and slurps back again to the other side. Brett and Valerie both have to work hard to stop the kayak from crashing into the sides of the tunnel. It's dark and spooky inside. The kayak pitches wildly up and down, and Brett is loving every minute. But what will happen if they're washed up onto those sharp rocks?

Language structures

The sentences have a variety of beginnings and are mostly compound (*The kayak pitches wildly up and down, and Brett is loving every minute*) or complex (*But if it does tip over, water can be emptied out of the cockpits using a bilge pump*). They vary in length from short to long.

The verb phrases include the verb "to be", which is often used in the technical or scientific description, in both the active and the passive forms – A kayak is (active); A traditional kayak is made (passive). There are some present-tense action verbs (sits, pitches) and onomatopoeic verbs in the recount passage (smashes, slurps). The verb phrases are sometimes complex (can be emptied, have to work) and include some phrasal verbs (tip over, are washed up). Some future forms are used with conditionals (what will happen if ...), and modals such as can are used for predictions or warnings.

The noun phrases vary from simple (A kayak, water, A traditional kayak) to complex (a long, narrow boat specially designed for sea travel; a light, wooden frame covered with sealskin). The pronoun "it" is used to refer to nouns that either follow it or precede it and also to refer to concepts or processes (It's dark and spooky inside).

Vocabulary

The text contains topic-specific technical vocabulary in almost all sentences – *bilge pump, wooden* frame covered with sealskin, paddler, modern kayak, pitches. There are colloquial expressions – *spooky inside*.


Vocabulary analysis

	Percentage of words in each list	Percentage of word types in each list
List One (first 1000 high-frequency words)	76.9%	70.1%
List Two (second 1000 high- frequency words)	7.4%	10.2%
List Three (academic word list)	1.4%	2.4%
Others (not in any list)	14.4%	17.3%
Total number	216 running words	127 word types

Text layout

The text is set out in two interwoven sections – the technical information and the personal recount.

Photographs and diagrams support the technical description, and photographs support the recount.



Stage 3D/4A

The following sample text at Stage 3D/4A describes and explains a technical process. The sentences are mostly compound or complex.

Texts at Stage 3D/4A tend to have the following characteristics:

- topics that are developed in depth and may be technical;
- diagrams, illustrations, or photographs;
- lower-frequency, technical, or topic-specific words that are not easy to infer from the context:
- use of more complex figurative language, such as similes and metaphors;
- wider use of idiomatic language;
- ideas that are arranged into paragraphs, sometimes using subheadings;
- a variety of sentence structures, including embedded clauses and passive constructions.

Other examples of texts at Stage 3D/4A include many of those found in parts 3 and 4 of the *School Journal*.

Sample text

Text: Quinn, Pat (2003). The Distinction between Plastics and Metals. *Charged! MacDiarmid's Electroplastic*. Applications series. Wellington: Learning Media, page 3.6

Topic: The difference between plastics and metals

Text type: Scientific explanation

Audience: A science student

Topic development

The text is set out as two paragraphs with a subheading at the beginning of each. The first paragraph defines plastics and describes some of their properties. The second paragraph does the same for metals.

The Distinction between Plastics and Metals

What Is a Plastic?

A plastic is an organic material that can be moulded into shape when soft. It then sets to become rigid or slightly elastic. Plastics can usually be reshaped by applying heat or pressure. They are made from organic polymers. A polymer is a long molecule made of many repeating units, each known as a monomer. (The prefix "poly-" means many, and the prefix "mono-" means single.) Monomers do not usually exist as separate molecules. Rather they are joined together in long chains like beads on a necklace. Each polymer has characteristic properties that make it suitable for particular uses. Nearly all polymers are poor conductors of heat and electricity. Polymers are everywhere in the modern world - in fabrics, films, foams, paints, and fibres. Most modern technologies use polymeric materials in some way.

What Is a Metal?

A metal is a chemical element that is typically hard, shiny, malleable (able to be hammered or pressed into shape without breaking), fusible (able to be fused or melted easily), and ductile (able to be drawn out into a thin wire). Metals are good conductors of heat and electricity. However, not all metals have all these properties.

⁶ This extract is taken from a series designed for secondary schools, but it is an example of a text at this level. Part 4 School Journals will also include texts at the same level.

Language structures

The sentences are of varied types, but most are simple.

The verb phrases are often passive – can usually be reshaped, are made from, are joined together. There are several uses of simple linking verbs (is, are, have) to state properties.

The noun phrases are mostly simple when they are the subject of the sentence (*A plastic, Polymers, A metal*), but there are some complex noun phrases – *Most modern technologies*.

Adjectives and adverbs are used to qualify ideas (*slightly, usually, Most, typically*) so that the reader knows that the statements don't apply to all plastics or metals all the time. Lists of adjectives are used to show properties – *hard, shiny, malleable*.

Vocabulary


Many of the words are highly technical, **academic**, and topic specific, but there are many high-frequency words as well. The difficult vocabulary is made easier for the reader by in-text definitions (ductile (able to be drawn out into a thin wire)) and by the information about the prefixes poly- and mono-. Linking words are used to signal relationships between ideas – Rather, However.

Vocabulary analysis

	Percentage of words in each list	Percentage of word types in each list
List One (first 1000 high-frequency words)	74.9%	66.4%
List Two (second 1000 high- frequency words)	6.4%	9.6%
List Three (academic word list)	2%	3.2%
Others (not in any list)	16.8%	20.8%
Total number	203 running words	125 word types

Text layout

There are subheadings for sections of the text to help the reader focus on the main idea. The text is supported by diagrams.



Writing



There are many similarities between the ways in which native speakers and English language learners develop writing skills. However, there are also noticeable differences in their patterns of progress. (For example, native speakers hardly ever misuse the **articles** "a", "an", and "the", but this is a common error for English language learners.) The differences result from English language learners bringing different knowledge, approaches, and experiences to writing in English.

It's important to remember that progress is individual and depends on a number of factors specific to the learner and the context of each task. Factors that affect progress include the English language learner's previous education in their first language, their prior experiences, and culturally specific ways of representing the world through writing. As with reading and oral language, writing development in years 5–8 will reflect developmental stages appropriate to the learner's age.

The better English language learners are prepared for writing, the better their writing will be. Like all writers, they need to understand the purpose for writing and know who their audience will be. They need to be reminded of what they already know about the topic and to have time to plan ideas, including time to plan in their first language. They need to be familiar with the typical features of the kind of text they're planning to write, and they need to have a bank of **general vocabulary** and vocabulary for curriculum contexts that is appropriate to the writing task. English language learners should also have opportunities to unpack model texts to see how the English language works in a variety of written texts – first in a group context and later independently.

Writers often produce more accurate, comprehensive, and effective texts when they are writing on a familiar topic. Texts on unfamiliar or complex technical topics are likely to have more errors and to communicate a less effective message.

Some errors in an English language learner's writing may be attributable to their developmental stage and some to their level of proficiency in English. The attitude of the learner towards editing and proofreading their work will also have an impact. The nature and quality of their English language instruction will be another factor affecting a learner's writing development.

English language learners should be encouraged to continue writing in their first language and to use critical-thinking skills (and other writing skills) in their first language to help them develop their writing in English. Cognitive academic language proficiency (CALP) develops better when the first language develops alongside the additional language.

Writers produce better texts when they are clear about their purpose and the audience and know about the features of effective texts and the writing process.

English language learners need continuing opportunities and encouragement to think, talk, read, and write in their first language about new ideas. They also need opportunities to write in English about culturally familiar topics as well as about less familiar topics.

The writing progression

Pages 47–76 contain descriptors of texts written by English language learners, followed by samples of their writing. These are arranged to show a typical progression in writing development that illustrates the stages of the writing matrix on page 45. A learner makes progress in writing in many ways, including by:

- increasing their awareness of their purpose and audience;
- learning to develop topics in more depth;
- learning to use a wider range of text types appropriately;
- increasing their use and control of language structures;
- learning more vocabulary;
- increasing their control of script;
- improving their spelling;
- using a wider range of appropriate punctuation.

As a learner's writing improves, they become able to produce longer texts in a wider range of forms.

In some ways, the sample texts are similar to those in the early levels of *The New Zealand Curriculum Exemplars*: *English* (Written Language), which represent the writing of native speakers of English. However, although there are many parallel features between the writing development of English language learners and that of native speakers of English, there are also many differences. The nature of these differences depends on a range of factors, including the learner's age, their level of literacy in their first language, and the characteristics of their first language.

The samples have been analysed to highlight some typical features of English language learners' writing at each stage and to demonstrate how to notice both writing strengths and learning needs in a piece of writing. Using the writing progression descriptors, teachers can make judgments about the stages that their learners have reached. More importantly, teachers can see where their learners should be heading and what priorities they should set for teaching and learning.

Surface and deeper features of texts

The texts have been analysed in terms of both deeper features (topic development, language structures, and vocabulary) and surface features (script control, spelling, and punctuation). There is a crossover between some deeper and surface features. For example, if a learner leaves "-ed" off a verb or adds it inappropriately, this may be interpreted as a spelling error, which is usually seen as a surface feature. However, it may indicate lack of knowledge of the past tense form of the verb, which is a deeper feature. Similarly, punctuation is usually categorised as a surface feature, but if a text includes run-on sentences or "sentences" with no main verb, it's likely that the writer lacks knowledge about the structure of an English sentence.

Deeper features also include text organisation, sentence structure, and the extent to which the text fits the purpose for writing. The writer's choice of vocabulary may fall into either category – deep if it indicates lack of knowledge of word families or surface if it's just a spelling mistake.

Teachers need to analyse errors carefully to discover what is causing them

Best fit

Judgments about what stage a learner is at can never be "absolutely accurate"; they can only indicate the "best fit" for that learner.

Assigning a text to a stage is complex and requires careful judgment and a "best fit" approach, based on a range of criteria. A learner's written text may have some features that seem to fit into a lower stage and some that seem to fit into a higher stage.

The decisions that a teacher makes about where a learner's text fits are generalisations, but they should always be informed by the teacher's knowledge about language. Teachers need to make their judgments on the basis of an analysis of the text at whole-text, sentence, and word levels, taking into account both deeper and surface features.

Information about supporting writing development can be found in *Effective Literacy Practice in Years 5 to 8, Supporting English Language Learning in Primary Schools* (forthcoming), *English Language Intensive Programme Years 7–13 Resource, The New Zealand Curriculum Exemplars: English* (Written Language), *asTTle: Assessment Tools for Teaching and Learning,* and ESOL Online.

There are many different ways of describing progress in writing. The following very broad matrix is generalised to all types of text. It gives an overview of important aspects of English language learners' writing progress rather than identifying every aspect in detail. Teachers also need to be aware that a learner's writing will always be affected by the context of the writing task and by the prior knowledge and skills the learner brings to it.

Specific indicators for different text types can be identified, for example, in the asTTle Writing Progress Indicators.

This matrix focuses mainly on how writers within each broad stage of development typically organise and develop a text. It indicates the ways that a learner's writing develops, as they move through the Foundation Stage and Stages 1–3, in terms of their use of structures (at whole-text, paragraph, sentence, and phrase levels) and word forms in their texts. Appropriateness (in terms of purpose and audience) of content, vocabulary, and stylistic choices are also important indicators of progress.



The writing matrix

	Topic development	Sentence development and language structures	Vocabulary development	Script control	Editing, spelling, and punctuation
Foundation Stage	 Texts may be exact copies of a model. Original texts are very short (two or three ideas) with minimal topic development. Ideas may be presented randomly. Towards the end of the Foundation Stage, ideas may be organised in an order appropriate to the text type. 	 Sentences show frequent or repeated use of a restricted range of modelled (learned) structures. Sentences are simple or compound (e.g., linked with "and"). There may be a range of different errors, some attributable to the learner's age and some to their proficiency in English. These errors may include a lack of agreement of subject and verb ("he go"), incorrect word endings, omitted or overused articles ("the China"), incorrect verb forms, or overgeneralised use of a grammar rule ("I broked it"). 	 Most words are high frequency, and there is little topic-specific vocabulary (unless it has been provided). 	 Letter formation is developing but is often variable. Towards the end of the Foundation Stage, writing usually shows appropriate use of upper- and lowercase letters. 	 The writing may show evidence of self-correction. Some words are spelt correctly, and there are attempts to spell words as they sound. There are often errors in the use of simple punctuation.
Stage 1	 Texts are longer (at least 6–8 sentences), with some organisation of the ideas. The main ideas may be expanded with details. 	 Sentences are mainly simple or compound (e.g., linked with "and"). The writing shows a reduced reliance on formulaic structures. Words like "because" indicate that the learner is beginning to expand texts by using complex sentence structures. Texts include linking words to signal the development of ideas (such as markers of time in a narrative or of cause and effect in an explanation). Errors in words and structures are likely to be frequent and obvious. Texts by learners who are literate in their first language may show attempts to use more complex structures but will often have intrusive errors. 	 Texts use a greater range of vocabulary. Most familiar vocabulary is likely to be accurately spelt or show phonemic awareness. Attempts to use unfamiliar vocabulary show evidence of phonemic awareness. Texts use some learned topic-specific vocabulary. Words may be chosen to create an effect. 	- The script is generally readable.	 There is some evidence of editing, usually teacher-directed. Many high-frequency words are spelt correctly, but there may be intrusive errors. Writing may show some awareness of additional punctuation features and control over full stops.
Stage 2	 Topics are developed in stages, using an appropriate paragraph structure. Ideas are linked and organised, although they may simply be listed at times. 	 Texts include a range of different sentence beginnings and structures (such as use of relative clauses). The writing shows an increasing use of subordinate clauses. The writing may use modal verbs (e.g., "might", "should"). A range of errors in language forms and structures is likely to be evident (e.g., run-on sentences or inaccuracies in, or omissions of, elements of a complex verb phrase). Texts may show overuse of a recently learned structure. 	 The writing shows a strong personal voice developing through deliberate choice of appropriate vocabulary. There may be some evidence of less appropriate language choices, perhaps from direct translation, e.g., use of "companion" instead of "friend". Texts may have insufficient topic-specific or formal vocabulary for the task or context. 	 The script is controlled and legible. 	 The text shows some evidence of accurate editing. The writing shows evidence of attention to specific points, such as distinguishing between homonyms ("their" and "there"; "to", "too", and "two"; and so on). Contractions are used appropriately.
Stage 3	 Topics are developed according to the purpose of the task. Topics are sustained and organised logically and coherently in stages. Ideas are linked with appropriate use of a range of connectives (e.g., "however", "therefore"). Texts may follow a model closely. 	 Texts include varied and complex sentence structures and/or sentence types appropriate to the writing purpose, often with errors. Some incorrect structures are still likely to be seen at times, such as inaccurate use of articles or lack of subject–verb agreement. 	 Words are chosen from an expanding bank of general, technical, and academic vocabulary in a range of curriculum and topic areas. In less familiar topic areas, the vocabulary may revert to more general or vague word choices (e.g., "things"). Words are mostly chosen appropriately to meet the purpose for writing and to create specific effects, such as using literary devices for humour or consciously choosing features of persuasive language. Direct translations may lead to inappropriate word choices. 	 The writing style is now established, and there is little likelihood of the learner changing how they form their letters. 	 The writing shows evidence of independent, accurate editing. Surface features are generally controlled consistently, although in unfamiliar topic areas or under time pressure in formal assessments, control may be reduced.



Samples of learners' writing

Foundation Stage

The Foundation Stage contains two bands of texts that illustrate emergent writing. Foundation learners are beginning to master the basics of surface features of writing, such as the direction of print, how to form letters, the difference between upper- and lower-case letters, separation of words, and simple punctuation. Generally, beginners initially find it more difficult to master the written form of English if the script of their first language does not use the Roman alphabet.

Learners who are beginning to write in English are often frustrated by their lack of knowledge of English vocabulary and language structures. Those writers in years 5–8 who have no literacy skills in their first language are getting a sense of the purposes for writing, deciding what they want to say, working out how to organise their ideas, and (in some cases) finding it challenging to move from oral language to writing.

The first text in the samples of writing at the Foundation Stage is an example of a teacher-written text that the learner has copied by writing each word underneath the word in the teacher's model. This process is sometimes called "mirror writing". Learners who are in the first stages of developing literacy will benefit from this sort of support until they have learned to write letters and words and have sufficient linguistic resources to be able to convey meaning in their writing.

Typical features of writing at Foundation Stage A

Topic development

- Texts may be exact copies of a model.
- Original texts are very short (two or three ideas) with minimal topic development, constrained by a limited vocabulary.
- Ideas may be presented randomly.

Sentence development and language structures

- Sentences show frequent or repeated use of a restricted range of modelled (learned) structures.
- Sentences are simple or compound (for example, linked with "and").
- There may be a range of different errors, some attributable to the learner's age and some to their proficiency in English. These errors may include a lack of agreement of subject and verb ("it have"), incorrect word endings ("a danger sport"), omitted or overused articles ("A bikes"), incorrect verb forms ("I'am come"), or overgeneralised use of a grammar rule ("striked").
- Learners are beginning to develop the standard sentence structures of English and show some knowledge of standard English word order.
- Learners use some incorrect structures.
- Because learners don't yet use linking words or phrases, sentences are unlikely to flow well.

Vocabulary development

- Most words are high frequency, and there is little topic-specific vocabulary (unless it has been provided).
- Simple repetition of vocabulary is common.
- There is often no linking vocabulary.

Script control

- The writing shows variable letter formation, including slope, and may be on and off the lines.
- Some writing shows inappropriate use of upper- and lower-case letters.

Editing, spelling, and punctuation

- The writing may show evidence of self-correction.
- Some words are spelt correctly, and there are attempts to spell words as they sound. However, learners have limited **phonological knowledge.**
- There are often errors in the use of simple punctuation.

Where to next?

Teachers could help learners to:


- use oral language to identify, develop, and practise the language for ideas and concepts and to build the context, vocabulary, and sentence structures for fluency and confidence;
- say each sentence out loud before writing.

Teachers could:

- guide and scaffold as learners write, paying attention to basic punctuation, high-frequency vocabulary, vocabulary enrichment and accuracy, and letter formation and position;
- encourage rereading for sense;
- use the shared and guided writing approaches to scaffold learning, for example, when co-constructing or co-editing a text. (See Effective Literacy Practice in Years 5 to 8, pages 111–118, for further information about approaches to writing.)
- use simple dictation tasks to model correct language structures.

Samples of learners' writing at Foundation Stage A

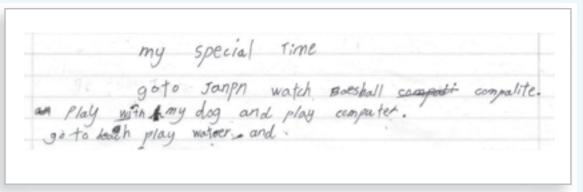
About Me (1)



This text is an example of "mirror writing", where the learner has copied what the teacher has written. This technique can be used with very new writers. The learner's script is on and off the lines, but their letter formation is clear.

My Special Time (1)

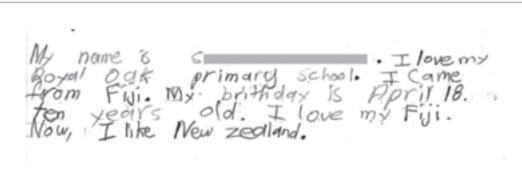
Task: To describe a time that is special for you and your family



Topic development	- The text is very short, and the ideas are listed. The writer has not had time to finish the task.
Sentence development and language structures	 The sentences don't have subjects. They begin with a verb. The writer puts two ideas in each sentence. Sometimes the ideas are linked with "and" (<i>Play with my dog and play computer</i>) and sometimes they are not (<i>go to beach play water</i>). The writer sometimes includes prepositions (<i>Play with my dog</i>) and sometimes omits them (<i>play computer; play water</i>).
Vocabulary development	 Most words are high frequency. The writer attempts to use some lower-frequency words (Baesball compalite [baseball competition]). There is no linking vocabulary except for one "and".
Script control	 The writing shows variable letter formation, including slope, and is on and off the lines. The writer puts a capital on Japan and at the beginning of the second sentence but there are errors with capitals elsewhere.
Editing, spelling, and punctuation	 The text shows evidence of self-correction. High-frequency words are spelt correctly, and the writer makes a good attempt at spelling baseball (<i>Baesball</i>). The spelling of the word competition (<i>compalite</i>) shows a lack of phonological knowledge. The writer uses some full stops.

About Me (2)


Task: To explain the important things about you



Topic development	The text is short.The ideas are listed and are not organised.
Sentence development and language structures	 The writer repeats a modelled (learned) structure – <i>I love my</i>. The sentences are short and simple in structure. There is one sentence fragment – <i>ten years old</i>. The writer uses modelled (learned) phrases and makes few errors. The writer mostly uses verb forms correctly – <i>I love</i>; <i>I like</i>.
Vocabulary development	 The words are high frequency except for the proper nouns. The writer uses a linking word – Now.
Script control	 The writing shows variable letter formation, including slope, and is on and off the lines. The writer uses many capital letters correctly.
Editing, spelling, and punctuation	 The writing shows evidence of self-correction. All words are spelt correctly, apart from <i>brithday</i>. The writer uses full stops and uses a comma correctly.

Bikes (1)

Task: To write a factual description of a bike, explaining what bikes are for and whether you think they're important and why



Topic development	 The text is short. The writer starts by describing the number of wheels a bike has, then notes that some have baskets, and then moves on to explaining how to make a bike move. The text shows the beginnings of topic development by providing more detail – use a foot. foot around circle.
Sentence development and language structures	 The writer sometimes uses subject-verb-object word order (<i>Bike have two or four whell</i>), but some sentences don't have subjects and one doesn't have a verb. Sometimes verbs don't agree with their subjects. The writer doesn't use plural forms when needed - <i>some bike</i>. The writer does not express comparison correctly, and the spelling errors and lack of a comparative adjective suffix mean this is difficult to understand - <i>Bike is first then work</i> [Biking is faster than walking].
Vocabulary development	 The writer attempts to use some lower-frequency words, such as baseket [basket], but most words are high frequency.
Script control	 The writing shows variable letter formation, including slope, and is on and off the lines. The writer does not always capitalise the first word of a sentence.
Editing, spelling, and punctuation	 The writing shows evidence of self-correction. Most words are spelt correctly, and there are attempts to spell words as they sound – whell; baseket. The writer uses full stops.

Typical features of writing at Foundation Stage B

Topic development

- Original texts are short, with minimal topic development.
- There is some logic behind the organisation of ideas, and readers are able to follow this.
- Texts are more coherent when learners are writing on a familiar topic.
- Most sentences are relevant to the topic and are clearly connected.
- Ideas are not arranged into paragraphs.
- Texts may be presented as lists of ideas.

Sentence development and language structures

- Learned (modelled) sentence structures are used effectively.
- All sentences are statements.
- Sentences are simple or compound (for example, linked with "and").
- Compound and complex sentences are sometimes attempted, to expand ideas and to give more detail.
- There may be a range of different errors, some attributable to the learner's age and some to their proficiency in English. These errors may include a lack of agreement of subject and verb ("it have"), incorrect word endings ("a danger sport"), omitted or overused articles ("A bikes"), incorrect verb forms ("I'am come"), or overgeneralised use of a grammar rule ("striked").
- The writing is less like transcribed speech there is evidence that the learner is developing a consciousness of being a writer.
- Learners are beginning to develop control of the sentence structures of standard English.
- Sentence beginnings are often repetitive.
- Learners are beginning to use linking words.

Vocabulary development

- Most words are high frequency, and there is some attempt to use lower-frequency, topic-specific vocabulary.
- Repetition of vocabulary is common.
- High-frequency vocabulary is used correctly.

Script control

- The form and position of letters is generally appropriate, and the script is easily readable.
- The writing shows generally correct use of upper- and lower-case letters.

Editing, spelling, and punctuation

- Some words are spelt correctly, and there are attempts to spell words as they sound. However, learners have limited phonological knowledge.
- Learners are developing control over simple punctuation, although errors may still be frequent.
- Writing may show evidence of self-correction.

Where to next?

Teachers could help learners to:

- identify ideas and organise them into a basic sequence, initially shaping their ideas and concepts into well-structured sentences orally and then transferring them into print;
- build a greater variety of sentence structures, especially at the beginning of sentences;
- add details to sentences and expand sentences that elaborate on a core idea;
- expand their use of high-frequency vocabulary and increase their use of lower-frequency, topic-specific vocabulary.

Teachers could:

- support learners in applying phonological knowledge to spelling unknown words;
- model spelling words that are not easily worked out phonologically;
- continue to use the approaches suggested for Foundation Stage A.

Samples of learners' writing at Foundation Stage B

The Little Fat Hen (1)

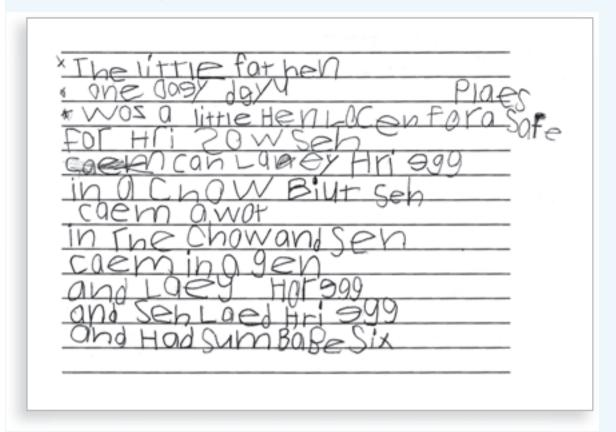
Task: A written retelling of a narrative

The The	BiB f	at han	lived	аа	house	900
Look	for	R a	Soft	. Reco	ls and	She
Fand	a	Cno	4W	and .	She Lo	d eg
and	She c	on (W)	th h	es o	at of	thh
With	her	chies				

Topic development	 The ideas are presented in a logical sequence – the hen looks for a safe place, finds a canoe, lays her eggs, and comes out with her chicks.
Sentence development and language structures	 The writer joins several clauses together with and to form one long sentence. The writer uses some past-tense verb forms correctly (lived) but there are errors with others (Look). Subject-verb-object word order is used correctly. The writer expands some ideas using prepositional phrases – ia [in] a house; out of th hol [the hole]; With her chies [chicks]. The writer uses one plural (chies [chicks]) but doesn't use the plural form of other words (egg). The writer uses articles correctly – The Big fat han, a house, a saft Pecds [safe place], a cnoyw [canoe], th hol [the hole].
Vocabulary development	- The writer attempts to use some lower-frequency vocabulary from the story – <i>Pecds</i> [place], <i>cnoyw</i> [canoe].
Script control	 The shape and position of letters is generally appropriate, but the writer lacks control of upper- and lower-case letters.
Editing, spelling, and punctuation	 The writing shows evidence of self-correction. The writer has difficulty with spelling some high-frequency words – ia [in], can [came], th [the]. Some words are spelt correctly, but the writer has spelling errors with many words. Lower-frequency words show evidence of some grapho-phonic knowledge (Pecds [place]) but not knowledge of English spelling conventions. The writer does not use punctuation.

The Little Fat Hen (2)

Task: A written retelling of a narrative



Transcript: One Daey deyu [day] wos a little Hen Locen [looking] for a Safe Plaes [place] for Hri [her] Sow [so] Seh [she] can laey [lay] Hri [her] egg in a Chow [canoe] Biut seh caem [But she came] awot [out] in The Chow [canoe] and Seh caem in a gen [she came in again] and laey [lay] Hor [her] egg and Seh laed [she laid] Hri [her] egg and Had Sum BaBe Six

Topic development	- The ideas are presented in a logical sequence.
Sentence development and language structures	 The writer uses some linking words to connect ideas – One Daey [day], sow [so], Biut [but], and. The writer has some problems with English word order – wos a little Hen Locen [looking] instead of a little hen was looking, Had sum BaBe Six instead of had six babies. (However, the spelling irregularities mean that this could possibly be read as had some baby chicks rather than had some babies six.) The writer generally uses past-tense verb forms correctly (apart from the spelling) – caem [came], laed [laid], Had.
Vocabulary development	 The writer attempts to use a variety of familiar vocabulary, but it's hard to understand because of the intrusive spelling errors and irregular script.
Script control	 The script is large and poorly formed, and some letters are written backwards. The writer does not have control of upper- and lower-case letters.
Editing, spelling, and punctuation	 The writing shows evidence of self-correction, but the writer lacks the language knowledge to be able to edit properly. A few words are spelt correctly, but the writer has spelling errors with many high-frequency words – <i>Hri</i> [her], <i>sow</i> [so], <i>Biut</i> [but], <i>seh</i> [she], <i>caem</i> [came], <i>sum</i> [some]. The writer does not use punctuation.

Stage 1

Stage 1 texts are written by learners who have developed enough knowledge of vocabulary and language structures in English to begin to write short original texts.

Typical features of writing at Stage 1

Topic development

- Texts are longer (at least 6–8 sentences), with some organisation of ideas.
- Ideas are not generally arranged into paragraphs.
- The main ideas may be expanded with details and will generally be clear to the reader.

Sentence development and language structures

- Sentences are mainly simple or compound (for example, linked with "and").
- The writing shows a reduced reliance on formulaic structures.
- Sentence beginnings are likely to be repetitive.
- Words like "because" indicate that the learner is beginning to expand texts by using complex sentence structures.
- Texts include linking words to signal the development of ideas (such as markers of time in a narrative or of cause and effect in an explanation).
- Errors in words and structures are likely to be frequent and obvious. Texts that use modelled structures will have fewer errors than texts that show more original use of language.
- Texts by learners who are literate in their first language may show attempts to use more complex structures, including direct speech or questions, but will often have errors that impede successful communication.
- Additional details may be presented through a series of short sentences or through subordinate clauses.

Vocabulary development

- Texts use a greater range of vocabulary. Most familiar vocabulary is likely to be accurately spelt or show phonemic awareness. Attempts to use vocabulary that learners know orally show evidence of phonemic awareness.
- Texts use some learned, topic-specific or lower-frequency vocabulary. Words may be chosen to create an effect.

Script control

 The script is generally readable. It may still be variable, especially with younger learners, but the form and position of letters and words are generally clearer, more consistent, and more accurately used than at earlier stages.

Editing, spelling, and punctuation

- There is some evidence of editing, usually teacher-directed.
- Spelling may show errors that impede successful communication.
- Punctuation may range from accurate to weak or inconsistent.
- Writing may show some awareness of additional punctuation features (such as speech marks and question marks) and control over full stops.

Where to next?

Teachers could help learners to:

- organise the main ideas into a logical sequence according to topic, purpose, and audience;
- form well-structured sentences relating to each main idea;
- ensure that sentences are correctly punctuated and grammatically structured and that structural and content vocabulary is included;
- construct varied sentence beginnings and use sentences of different lengths;
- construct "tighter" sentences, with fewer simple conjunctions and more prepositional and adverbial phrases and expanded noun phrases;
- improve their vocabulary, using both high-frequency and lower-frequency, topic-specific words;
- continue to pay attention to script form and position.

Samples of learners' writing at Stage 1

Visit to Tonga

Task: To write a journal entry

Theoretay

On Receber I am going to tong an withmy

Sister and coase I am going to seeingled.

I am going to see my grenma and gren

My couse is going to stay with us.

I am going to my anterandado.

My granma and granbar warses at the mackest they warses at a shop.

My Pad sels alppels and craganes

and pear.

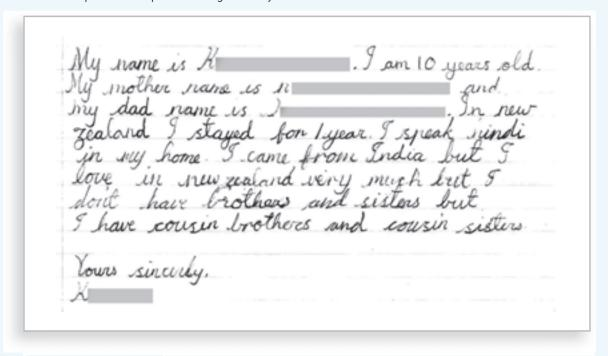
I am going to my Old school.

My Old clase room was birde down my stuff was their and I have to go to my Old teacher clase room.

Topic development	 There are three main ideas – going to Tonga, describing where the relatives work, and discussing the school the writer used to go to. The writer switches between the future, the present, and the past. The main ideas are expanded with details.
Sentence development and language structures	 Sentences are mainly simple. The writer generally has good control of present, past, and future verb forms, many of them complex – am going to see, is going to stay, sels, was birde [burnt] down, have to go to. Sometimes subjects and verbs don't agree – they Warses [works] at a shop.
Vocabulary development	- Most words are high-frequency, general vocabulary.
Script control	- The script is adequate, but the letters are inconsistently formed.
Editing, spelling, and punctuation	 There is some evidence of editing. Some spelling shows the influence of the first language – grandbar (there is no difference between b and p in Tongan). Most very high-frequency structural vocabulary is spelt correctly, but there are errors with many high-frequency content words – grenma [grandma], aclo [uncle], warses [works], alppels [apples], oragengs [oranges], clase room [classroom]. Spellings show some phonological knowledge. The writer uses full stops.

About Me (3)

Task: To explain the important things about you



Topic development	 The text begins with short factual sentences that list ideas. Then the writer uses the word <i>but</i> to link further ideas into one sentence. The writer signs off the text as if it's a letter.
Sentence development and language structures	 Sentences are mainly simple or compound (linked with but). But is (in this case) an inappropriate choice – I love in new zealand very much but I don't have brothers and sisters The writer uses some expanded noun phrases – cousin brothers and cousin sisters. The writer doesn't add -'s on possessives – my mother name is.
Vocabulary development	 The writer uses high-frequency, general vocabulary. The influence of the first language is evident in <i>cousin brothers and cousin sisters</i>. The writer uses a contraction – <i>don't</i>.
Script control	 The writer uses neat cursive script but does not always use capital letters correctly hindi, new zealand.
Editing, spelling, and punctuation	 There is little evidence of editing. The writer spells nearly all words correctly. The writer uses full stops and a comma.

Stage 2

The samples of writing at Stage 2 are in two bands, showing the diversity of writing features at this stage. The 2A band texts are generally less complex in structure. The 2B band texts show more attempts to vary sentence beginnings, to expand noun and verb phrases and use adverbial phrases, and to develop cohesion and coherence through the text by using different types of linking words. This also results in longer texts.

Typical features of writing at Stage 2A

Topic development

- Topics are developed in stages, and learners may begin to arrange ideas into paragraphs.
- Ideas are linked and organised, although they may simply be listed at times. Links between ideas may include adding ideas ("and"), contrasting ideas ("but"), indicating sequence ("when", "first"), and indicating consequence ("so").
- A personal voice is developing.
- Texts usually make sense to the reader.

Sentence development and language structures

- There is some use of different sentence beginnings and choice of structures.
- The writing shows increasing use of subordinate clauses.
- Texts use linking words to connect ideas, for example, "and", "but", "when", "first", "so".
- The writing may use modal verbs (for example, "might", "should").
- A range of errors in language forms and structures is likely to be evident (for example, run-on sentences or inaccuracies in, or omissions of, elements of a complex verb phrase).
- With more technical and complex topics, there will be a greater number of errors in language structures and forms.
- Writers may have problems with using articles and other determiners correctly and with subject-verb agreement.

Vocabulary development

- The writing shows a strong personal voice developing through deliberate choice of appropriate vocabulary.
- There may be some evidence of less appropriate language choices, perhaps from direct translation, for example, use of "companion" instead of "friend".
- Texts include some lower-frequency and technical vocabulary but may have insufficient topic-specific or formal vocabulary for the task or context.
- Singular and plural forms may not always be accurately used.
- Learners are developing control over contracted verb forms, for example, "wouldn't".

Script control

 The script is controlled and legible. Upper- and lower-case letters are almost always used appropriately.

Editing, spelling, and punctuation

- The text shows evidence of accurate editing.
- Most high-frequency words are spelt correctly, and some lower-frequency technical words are spelt correctly.
- The writing shows evidence of attention to specific points, such as distinguishing between homonyms ("their" and "there"; "to", "too", and "two"; and so on).
- Punctuation is mostly accurate.
- Contractions are used appropriately.

Where to next?

Teachers could help learners to:

- identify key ideas and concepts and organise them into an appropriate sequence according to topic, purpose, audience, and text type;
- organise their text to include paragraphing;
- build variety in their sentence structures, especially phrases at the beginnings of sentences;
- build connecting sentences onto the core idea sentence, thus forming paragraphs;
- develop the use of complex noun phrases and prepositional and adverbial phrases to add detail and expand sentence structures;
- expand their vocabulary, using more topic-specific, low-frequency vocabulary and choosing appropriate vocabulary for impact;
- continue to pay attention to high-frequency words and increase their use of low-frequency words,
 as well as improving spelling accuracy and choosing appropriate words;
- punctuate their work accurately, including using the appropriate sentence length and separating sentences by identifying main verb phrases.

Samples of learners' writing at Stage 2A

Hurricane

Task: To write a creative narrative

Medinesday 28 Morch

(Harriacan)

One day in Hollywood instastvalges

It was all dark and cloude at

12:00 5 tornado striked Hollywood

two tornados transfrond into one

huge twister and that tornado striked

the hollywood sign. In tokeyo There

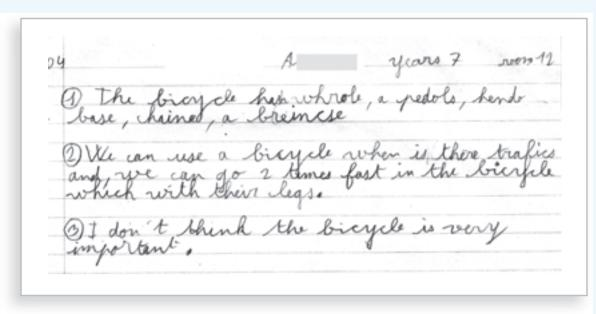
has haell the size of rocks. In

Antartica ice silfes was craking apart

Topic development	 The text describes extreme weather activities in three places – Hollywood, Tokyo, and Antarctica. The writer goes into more detail about the events in Hollywood.
	- The writer uses some linking phrases to connect ideas - <i>One day, at 12:00</i> .
	 A personal voice is developing.
Sentence development	- The writer uses a very long run-on sentence.
and language	- A verb doesn't agree with its subject - <i>ice silfes</i> [shelves] was craking apart.
structures	 The writer uses some conventions of storytelling – using One day, using varied sentence structures, stating the time, and using prepositional phrases at the beginning of sentences – in Hollywood, In tokeyo, In Antartica.
	- The writer usually uses plurals correctly, with only one exception – 5 tornado.
Vocabulary development	 The writer attempts to use lower-frequency, high-interest vocabulary – transfromd, striked, craking.
	 There are some lower-frequency words – tornado, twister, haell [hail], ice silfes [shelves].
	- There is some use of imagery - haell [hail] the size of rocks.
Script control	- The script is legible. Upper- and lower-case letters are mostly used appropriately.
Editing, spelling, and punctuation	- The text shows evidence of editing.
	 Most high-frequency words are spelt correctly, and some lower-frequency words are spelt correctly.
	- The writer uses some full stops, but the first sentence is run-on.

Bikes (2)

Task: To write a factual description of a bike, explaining what bikes are used for and whether you think bikes are important and why



Topic development	 The writer has broken the task instruction into three parts and answered each part separately.
Sentence development and language structures	 The writer sometimes uses English word order (<i>I don't think the bicycle is very important</i>) and sometimes doesn't (<i>when is there trafics</i>). The writer has difficulty expressing a comparison in English because they're not familiar with the "faster than" structure – <i>we can go 2 times fast in the bicycle which with their legs</i>. There are some modal verbs – <i>can use, can go</i>. Articles are not always accurately used – <i>a pedols</i>. Singular and plural forms are not always accurately used – <i>whrole [wheel], trafics</i>
Vocabulary development	 The writer uses lots of topic-specific vocabulary but isn't sure how to spell it – whrole [wheel], a pedols [pedals], hendo base [handlebars], chaine [chain], a breincse [brakes]. The writer uses a contracted form – don't.
Script control	 The writer uses neat cursive script and controls upper- and lower-case letters appropriately.
Editing, spelling, and punctuation	 The text shows some evidence of editing. Most high-frequency words are spelt correctly, and there are attempts to spell topic-specific words as they sound. Punctuation is mostly accurate. The contraction is used appropriately.

About Me (4)

Task: To explain the important things about you

		and the same of		2000/16	
MH	y name is	4	,I'm in	New Zea	land of
2 mo	nths. I have	4. 11 y	ears old	and my	Englis
	ot very				
	, of s				
	the sister				
1	I go with				
-	e 3 years.				
	in Zew:				
-	Zealand	processor and the second secon			
M	4				
J	like cho	clate i	ce creme	, I like o	brive in
	bike and				
		juitche.	and the contract of the contra	V	

Topic development	 Topics are developed in stages, and the writer has arranged the ideas into paragraphs. Linking words are used to connect ideas – <i>Now</i>.
Sentence development and language structures	 The writer uses simple, compound, and complex sentences. The writer has difficulty with choosing the correct verb form – I'm in New Zealand of 2 months, I bone [born] in Ukraine, I go with my familie, I'm in France. The writer has problems with complex verb phrases – I bone [born], I like drive. There is one subordinate clause – when I have 3 years.
Vocabulary development	 The writer sometimes chooses an incorrect verb – I have 11 years old, when I have 3 years, I like drive in my bike. The text includes mostly high-frequency vocabulary. Singular and plural forms are not always accurately used – I like many food.
Script control	 The writer uses neat cursive script. Upper- and lower-case letters are almost always used appropriately.
Editing, spelling, and punctuation	 The text shows evidence of editing. Some spellings show the influence of French – familie, creme, l'enguitche. Most high-frequency words are spelt correctly. Punctuation is mostly accurate.

Typical features of writing at Stage 2B

Topic development

- Topics are developed in stages, and ideas are linked and organised.
- Texts show a greater variety of ideas and ability to express a range of original ideas.
- Texts are longer and rely less on modelled (learned) structures.
- Learners show increased awareness of writing for different purposes and audiences.

Sentence development and language structures

- Texts use a variety of simple, compound, and complex sentence structures.
- Texts may use a variety of verb forms, contracted verb forms, and expanded noun phrases.
- There is a range of different sentence beginnings and chosen structures (such as use of relative clauses).
- The writing shows an increasing use of subordinate clauses.
- The writing may use modal verbs (for example, "might", "should").
- Texts use linking words to connect ideas, for example, "but", "because", "so".

Vocabulary development

- The writing shows a strong personal voice developing through deliberate choice of appropriate vocabulary.
- There may be some evidence of less appropriate language choices, perhaps from direct translation, for example, use of "companion" instead of "friend".
- Most vocabulary is high frequency.
- Texts include some lower-frequency and technical vocabulary but may have insufficient topic-specific or formal vocabulary for the task or context.
- Learners may have difficulty with choosing the correct preposition.

Script control

 The script is controlled and legible. Upper- and lower-case letters are almost always used appropriately.

Editing, spelling, and punctuation

- The text shows evidence of accurate editing.
- The writing shows evidence of attention to specific points, such as distinguishing between homonyms ("their" and "there"; "to", "too", and "two"; and so on).
- Most high-frequency words are spelt correctly, and some lower-frequency technical words are spelt correctly.
- Contractions are used appropriately.
- Learners may begin to use a greater range of punctuation, for example, question marks and exclamation marks.

Where to next?

Teachers could help learners to:

- organise their ideas and concepts into an appropriate sequence, according to topic, purpose, audience, and text type;
- expand or elaborate each core idea through supporting and connecting sentences organised into paragraphs;
- increase the variety of sentence beginnings and length by including prepositional and adverbial phrases and additional clauses;
- use correct and effective punctuation;
- improve their vocabulary, especially by pre-teaching academic or technical topic-related words,
 and by further expanding their high-frequency vocabulary;
- increase their knowledge and use of expanded structures, for example, noun phrases and prepositional and adverbial phrases;
- learn the structure of complex verb phrases and how to clarify the main verb role in main clauses,
 that is, the differences between finite and non-finite verbs;
- clarify their understanding and use of articles;
- continue to pay attention to script form and position.

Samples of learners' writing at Stage 2B

About Me (5)

Task: To explain the important things about you

My name is G. I'am come frome
Korea I'am year 5. And my Brithday is October
of 3 th. I go to Royal oak Primory school.
I like my school it's funt! In korea I'am Il years
old some time I don't like doing my home
work because I want to Play when I grow up
I want to be a techer. I like being a girl.
My family is my Dad and my mum and me
that my family. When I am by my self I like
to read books. I like to live in New Zeland
my mum like NZ tool! I like liste to storys
my favrit fruit is Apple. Tinis is it.
Good Luck

Topic development	 The writer presents several ideas about herself and is developing a personal voice. The text is mostly a list of ideas, but some ideas are expanded on – I go to Royal oak Primoriy school. I like my school it's fun!!
Sentence development and language structures	 The text uses simple sentences (<i>I like being a girl</i>) and complex sentences (<i>Some time I don't like doing my home work because I want to Play; when I grow up I want to be a techer</i>). The writer uses subordinate clauses – <i>When I am by my self I like to read books</i>. There are some incorrect verb forms, missing verbs, and prepositional phrases – <i>I'am come frome Korea, October of 3 th, that my family</i>. Most verbs agree with their subjects (<i>I like, I want</i>) but some don't (<i>My mum like</i>). The writer usually uses most plurals correctly but one is spelt wrongly – <i>storys</i>.
Vocabulary development	 The writer has begun to use contractions (<i>it's</i>, <i>don't</i>) but contracts "I am" incorrectly – <i>I'am</i>. Most vocabulary is high frequency.
Script control	 The script is legible, but the writer does not always use capitals correctly – Brithday, korea, when, Apple.
Editing, spelling, and punctuation	 The text shows little evidence of editing. Most high-frequency words are spelt correctly, but the writer misspells some, for example, frome, Brithday, Primoriy, techer, and favrit. The writer uses exclamation marks, which help to create a personal voice – I like my school it's fun!! (although this should be punctuated as two sentences).

Bikes (3)

Task: To write a factual description of a bike, explaining what bikes are for and whether you think they're important and why



Topic development	 The topic is developed in depth, with several details about the features of some bikes or all bikes and why they exist. The writer has only followed the first part of the instruction.
Sentence development and language structures	 The text uses a variety of sentence structures – simple (A bikes have tow weels [two wheels]) and complex (When you fole [fall] down you not going to get halt [hurt]). The text uses linking words to connect ideas – And, So, but, When. Several verbs don't agree with their subjects – it have, bikes has, weels is, it need. Articles are sometimes omitted or used inappropriately – A bikes, it have seet [seat], a AiR The writer constructs some challenging sentences fairly accurately – Some bikes have a baskat [basket] In front of bike. but some bikes don't have a baskat, And some bikes have a bell for the people walking in the Roed [road].
Vocabulary development	 The writer uses some topic vocabulary but there are spelling errors – for example, weels, seet, baskat, halmeat, and fole. The writer uses a variety of pronouns – it, we, you. These are not always used consistently or appropriately – And it need a halmeat [helmet] when you ride a bike. Most vocabulary is high frequency.
Script control	 The script is legible, but the writer uses upper- and lower-case letters incorrectly sometimes – In front of bike, AiR, Roed.
Editing, spelling, and punctuation	 The text shows evidence of editing. Many high-frequency words are spelt correctly, but the writer has difficulty with spelling lower-frequency topic-specific words – halmeat. The writer uses full stops, sometimes overusing them – And it have seet [seat]. So we can ride on it.

Bikes (4)

Task: To write a factual description of a bike, explaining what bikes are for and whether you think they're important and why

7/05/04

O Wheel (two) bell pile

2. We can use bike when there is a traffic jam, the bike will be past. If you miss the bus, you may go by bike to school. Because it's faster then you walk. Go somewhere, go shopping.

3. Because too many cars in New Zeoland, so the bike will be faster, it is a it's save time. So it is important. Or, if you want go to your friends has hourse whithant ask your mother to bring you there. If you don't have a car, you may use a bike.

Topic development	 The writer has split the task instruction into three parts and answered each part separately. The answer to the first part is very brief, but the answers to the second two parts contain several ideas.
Sentence development and language structures	 There are several complex sentences, and the writer usually constructs them correctly – If you miss the bus, you may go by bike to school; If you don't have a car, you may use a bike. The text includes some sentence fragments – Because it's faster then [than] you walk; Go somewhere, go shopping. The writer sometimes chooses an incorrect verb – the bike will be past, it's save time. The writer sometimes omits elements of a verb phrase – want [to] go to. There are some modal verbs – can use, may go, may use. The text uses several linking words to connect ideas – when, If, Because, so, Or. The writer uses some expanded noun phrases – too many cars, your friend's hourse.
Vocabulary development	 The writer lacks the topic-specific vocabulary necessary to describe the bike. Most vocabulary is high frequency. The writer uses some common English expressions correctly – traffic jam, miss the bus, save time.
Script control	- The script is legible, and most capitals are used correctly.
Editing, spelling, and punctuation	 The text shows evidence of editing. Spelling is mostly correct. Contractions are used appropriately – <i>it</i>'s. The writer uses full stops, commas, and apostrophes.

My Special Time (2)

Task: To describe a time that is special for you and your family

My special time.

My special time is in I year ago. When, I im need to leave my country, when, I im very sad. Because. I have my grandma and grandpa and many triends in the Chira. And, my English is no very good, I think is bad. I am afraid with go to the New Zealand. Because, when, I think if I im go to English school. I can't have lot of Chinese friends. I think if I im go to the New Zealand, it it. And before I im am go to the New Zealand, everynight, I had listen my grandma is cry and after I im go to the New Zealand, everynight, I had listen my grandma is cry and after I im go to the New Zealand, im grandpa is Chy, when he is look my some think. Things. When I im living in the New Zealand, I im of term use the telephon to call to China for my grandpa and grandma, some times, I am zerry sad.

Now, I im living in the New Zealand. My English have more catch up may be some times the grantma granmma had wrong, but, I can try hard!

Topic development	 There are several ideas, they flow well, and the writer arranges them into three paragraphs. A personal voice is developing.
Sentence development and language structures	 The writer uses a variety of sentence structures, including several complex sentences I think if I'm go to the New Zealand, My mother is want everyday to call me learn the English, the granmma [grammar] and spelling words. The writer uses several linking words to connect ideas – When, Because, And, if, Now. The writer has difficulty with verb phrases and often inserts the verb "to be" incorrectly – I'm need, I'm go, is want, is cry, I'm often use, I am remember. Some subordinate clauses are sentence fragments without a main clause because of the punctuation – Because, I have my grandma and grandpa and many friends in the China. Articles are often used with proper nouns – the China, the New Zealand, the English
Vocabulary development	 The writer sometimes chooses the wrong word – afraid with it, granmma [grammar] had wrong. Most of the words are low-frequency vocabulary.
Script control	- The script is legible, and most capitals are used correctly.
Editing, spelling, and punctuation	 The text shows evidence of editing. Most words are spelt correctly. The learner incorrectly uses a comma after almost every conjunction. There are commas, full stops, and an exclamation mark.

Stage 3

It is very important to continue to set clear priorities for learners at this stage that systematically address issues other than surface features. These priorities will include creating coherent texts by organising information at whole-text, paragraph, and sentence levels in ways appropriate to the text type and the purpose of the task. (See the *English Language Intensive Programme Years* 7–13 *Resource.*) Few learners in years 5–8 are likely to be working at Stage 3 unless they have been learning English for a very long time. If these learners are working at Stage 3, there will be few differences between them and their native-speaker peers.

Typical features of writing at Stage 3

Topic development

- Topics are developed according to the purpose of the task.
- Topics are sustained and organised logically and coherently in stages. There is some paragraphing.
- Ideas are linked and organised.
- Texts may follow a model closely or use mainly learned structures.
- Texts show a greater variety of ideas and details and ability to express a range of original ideas.
- Learners show an awareness of writing for different purposes and audiences.

Sentence development and language structures

- Texts include varied and complex sentence structures appropriate to the writing purpose, often with errors.
- Texts may use a variety of verb forms, contracted verb forms, and expanded noun phrases.
- Texts use a range of linking words to connect ideas appropriately (for example, "however", "therefore").
- Some errors are still likely to be seen at times, such as incorrect verb forms ("I am going to the
 dentist yesterday", "She was died") or incorrect use of plural and singular forms ("many apple", "a
 few homeworks").
- Texts may show overuse of a recently learned structure.
- There is a range of different sentence beginnings and chosen structures (such as use of relative clauses).
- Writing may use modal verbs (for example, "might", "should").

Vocabulary development

- Words are chosen from an expanding bank of general, technical, and academic vocabulary in a range of curriculum and topic areas. In less familiar topic areas, the vocabulary may revert to more general or vague word choices (for example, "things").
- Words are mostly chosen appropriately to meet the purpose of the task and to create specific
 effects, for example, by using literary devices for humour or consciously choosing features of
 persuasive language.
- Direct translations may lead to inappropriate word choices.

Script control

- The writing style is now established, and there is little likelihood of the learner changing how they
 form their letters.
- The script is controlled and legible. Upper- and lower-case letters are almost always used appropriately.

Editing, spelling, and punctuation

- The writing shows evidence of independent, accurate editing.
- Surface features are generally controlled consistently, although in unfamiliar topic areas or under time pressure in formal assessments, control may be reduced.
- Spelling is mostly accurate.
- Learners use a greater range of punctuation, for example, question marks and exclamation marks.

Where to next?

Teachers could help learners to:

- plan and organise their core ideas, concepts, and overall text, making it appropriate to the topic,
 purpose, audience, and text type;
- construct each core idea or sentence and elaborate on and expand it with supporting sentences;
- make effective use of topic-specific and technical vocabulary;
- use "tighter" sentence construction, minimising the use of simple connectives in compound sentences and using more embedded clauses and phrases;
- construct grammatically correct and expanded phrases, especially verb, noun, adverbial, and prepositional phrases;
- increase their use of more sophisticated and/or varied vocabulary and sentence structures;
- increase the variety of sentence types they use;
- continue to pay attention to punctuation.

Samples of learners' writing at Stage 3

Bikes (5)

Task: To write a factual description of a bike, explaining what bikes are for and whether you think they're important and why

+-		Bicgdes					_
1	Bicycles	WOR a	good	sport	that	can	kep
you	fit but ((it is)	is the same	also a	danger.	, spork	Hat
	make you						
	** if y				_		
	Almoys Wa						
and	always do	the	Signal	when n	turn r	ight on	left
ON	the mod	. Wear	bright	colour	s at	night	1. 14
Uou	hot, you	might	rmsh	(hu	the 10	iv he	rau
_	-			-			
	times the					V	
	bicycle 1						
bile	when y	iou lew	e your	bik	ion t	lu no	d c
Llen	(1)	ir.	(1)	V	L. 6	/ /	
WHER	(is) your	ble put	(Oth	1000 v.2	mes m	ustt	DOON_
the	ground	When y	pure	resting	on a	bike,	i4 y
	mak,						
		~					
your	9000			arans y	ow bro	Res by	×
	wall, not						
be_	MALL TO A						11

Topic development	 The topic is developed in a clear and logical way, and the ideas are arranged into paragraphs. The text is structured with an introduction, safety instructions, and a conclusion. The writer develops the topic of bicycle safety rather than answering the question exactly.
Sentence development and language structures	 The text includes varied and complex sentence structures. The writer has some difficulty with verb forms at the beginning – Bicycles were (are) a good sport that can kept (keep) you fit. There are a few incorrect structures, for example, incorrect word order in a relative clause – where is your bike put at (where your bike is put). The writer does not use the correct word form with some adjectives – danger(ous) sport, safty (safe) thing, well (good), not broke(n).
Vocabulary development	 Most statements in the main part of the text are instructions to the reader and include imperative verbs (Always waer a helmet, always do the signal, Lock your bike) and modal verbs (you might crash, your bicycle must have, toes must touch, must be safe). Words like Actually and Of cause signal the writer's point of view. The text includes varied topic-specific and high-frequency vocabulary.
Script control	 The script is controlled and legible. Upper- and lower-case letters are almost always used appropriately.
Editing, spelling, and punctuation	 The writing shows evidence of teacher editing. Spelling is mostly accurate. The writer uses full stops, commas, exclamation marks, and apostrophes.

The Food Chain

Task: To write a scientific description of the food chain

Topic development	 The text includes several ideas that are logically ordered and coherently linked. The writer expands ideas by including examples – it is not the end e.g. When a big bird like a Halk dies and it is under ground, most likly to have been beared [buried]. The personal voice engages the reader but may be inappropriate for a scientific description, depending on the intended audience and purpose – Now I know you are thinking this is the end but you are wrong!!!
Sentence development and language structures	 The text uses varied and complex sentence structures, usually correctly. The writer expands ideas using relative clauses – It decomposes and feeds the roots of trees which transfer the food to the leves of the trees so it can be cooked. The writer uses passive constructions – Spaross are eaten by bigger birds like Halkes [hawks]. The writer has good control of subject-verb agreement and a variety of verb forms – starts, are eaten, are thinking, likly to have been beared [buried.] The writer uses expanded noun phrases – things such as plants trees seeds and grass, bigger insects. e.g. dragin flys [dragonflies].
Vocabulary development	 The writer uses quite a lot of lower-frequency, topic-specific words – food chain, cycle, insects, dragin flys, spaross, Halkes, decomposes, roots, transfer.
Script control	- Script control is adequate. Capitals are generally but not always used appropriately.
Editing, spelling, and punctuation	 The writing shows a little evidence of editing. The writer has some problems with spelling both high- and low-frequency words Thease, likly, leves, begains. Some words are spelt as they sound to the writer (dragin, spaross, flys, meanchend) and some by analogy with other English words (Halk). The writer uses full stops, commas, and exclamation marks.

Developing Independent Larrer

Cognition (thinking and learning) and metacognition (thinking about thinking and learning) are both important components of learning. Learners who have **metacognitive** awareness are aware of how they approach a particular learning task. They can monitor the progress of their learning and can think about their own thinking and learning processes.

Using "learning to learn" strategies can improve a learner's achievement.

This term [metacognition] is often used to describe the processes that learners use to think and talk about their learning and about how they can adapt what they have learned to new contexts. Articulating what they know and can do as readers and writers enables literacy learners to set themselves new goals and meet new challenges.

Effective Literacy Practice in Years 5 to 8, page 27

Three different types of metacognitive knowledge have been identified (see Biggs and Moore, 1993):

- *knowing what*, or having knowledge about your own learning processes (declarative knowledge);
- knowing how, or having knowledge about what skills and strategies to use (procedural knowledge);
- *knowing when*, or having knowledge about when and why to use various strategies (conditional knowledge).

Learners need to be taught how to use learning prompts and strategies and then encouraged to use them. Teachers should explain each prompt or strategy, describe its purpose, model how to use it, give learners chances to practise using it, and then encourage them to use it at different points in the learning tasks until it becomes part of how they learn.

A prompt is a reminder to a learner to use what they already know and can do (for example, by selecting a known strategy to solve a learning problem). In this book, common prompts are usually written in the first person so that learners can use them independently, for example, *Are my ideas in the right order?* Prompts like this could be displayed around the room, or they could be listed in the learners' books and numbered (so that the teacher can say, "Remember to use prompts 1 and 3 for this task.")

In the early stages, the learners can use symbols and icons (such as smiley faces or question marks) to show what they do or don't understand. Teachers can use cards to prompt the use of a learning strategy.

Checklists can also be displayed in the classroom to encourage self-monitoring and independent learning. Teachers can use them to focus on specific aspects of learning at different times and for different purposes. Checklists should be short and should relate to a specific task.

Checklists for speaking could focus on fluency or on specific aspects of speaking, such as stress patterns, pronunciation of a particular sound, or minimal pair differences (for example, "pin" and "pen").

Checklists will only have a meaningful use if they are carefully designed and linked to a specific task.

Example of an oral language checklist for Stage 2

Task: To present an oral explanation of an experiment

Language focus: Use of past tense and technical vocabulary

Prompts (may be spoken to the learner by the teacher):

Am I speaking clearly and slowly enough for my audience to hear me? Have I checked the criteria for the task so I know I'm doing what I was asked to do?

Strategies:

Decide on ways to help you and your audience remember the main ideas of your presentation (for example, by giving them a summary at the end or by using some visual materials that support what you say).

Checklists for reading can be used to make sure that learners draw on and use appropriate reading strategies, including the reading processing strategies and the reading comprehension strategies described on pages 139–152 of *Effective Literacy Practice in Years 5 to 8*.

For example, readers can use the comprehension strategies of:

- inferring and evaluating, when completing three-level thinking guides to gain a deeper understanding of a text;
- analysing and synthesising, when using comment codes to annotate texts (I = interesting, D = disagree, A = agree, F = fact, O = opinion);
- asking questions, identifying main ideas, or analysing and synthesising, when using highlighters to identify different aspects of the text.

Checklists for writing could focus on different aspects of texts at different times, depending on the teaching and learning focus. A checklist could include features of a specific text type, a punctuation feature, appropriate vocabulary choices, a spelling rule, a grammar rule (such as the use of "s" at the end of verbs in the third-person singular present tense), or use of prepositions.

Remember that English language learners eventually need to move beyond checklists in order to become independent learners. They need to learn to draw on and use their knowledge, skills, and strategies consciously and deliberately for cognitive and metacognitive purposes in all areas of learning.

The following table includes examples of learning prompts and strategies from the Foundation Stage to Stage 3 in oral language, reading, writing, and thinking about learning.

Examples of learning prompts and strategies

	Oral language	Reading	Writing	Thinking about learning
Foundation Stage and Stage 1 (At these stages, prompts may be explained by pictures, mime, symbols, teacher/peer modelling, or saying, not reading.)	Prompts Am I easy to hear? Do I need to say it again? Did I hear what you said? Do I need to hear it again? Strategies Say your question (or idea) to yourself in your head before you talk. Listen for words said more than once or loudly and slowly.	Prompts Before reading: What is this about? How do I know? Do I know some words for this in my first language? During reading: Can I use the pictures to help me understand the words and ideas? After reading: What words and ideas do I remember? Is this idea or topic easy or hard for me to understand? How can I get better at understanding?	Prompts Do I know what I need to write about? Are my words and letters easy to read? Does my writing make sense? Strategy Use a model for writing (in print or electronic form).	What do I remember from yesterday when we were learning about this? Strategy Practise different ways of learning new words and decide which ones work best for you, e.g., look, say, spell, cover, write, check.
Stage 2	Am I speaking clearly? Am I trying to talk a lot so I'll get better? Can I pick out the main ideas from what I hear? What should I do if I don't understand what I hear? Strategies Work out ways to get the main ideas from what you hear, both in class and out of class. Tell a buddy what the main ideas are, and see if your buddy agrees.	What questions can I ask as I read to help me understand? Strategy Use different ways (charts, mind maps) to make notes about the main ideas. This can help you to notice and understand what you read.	Have I checked that my work makes sense and has capital letters, full stops, and correct spelling? Are my words and sentences in the right order? Strategy Check that you followed the instructions for the writing task.	What questions can I ask as I learn, to help me understand? What have I been learning about (e.g., volcanoes, soccer rules), and what have I learned how to do (e.g., play a game, use a piece of equipment)? Strategies Use different ways (e.g., charts and mind maps) to make notes about the main ideas. This will help you to notice and understand what you learn. Practise different ways of learning new words, e.g., look, say, spell, cover, write, check. Act out words to see if it helps you to remember them. Ask a friend or a teacher if you don't know how to do something.

	Oral language	Reading	Writing	Thinking about learning
Stage 3	Prompts Is my English pronunciation improving? How am I trying to improve my fluency (speaking for longer and without too many pauses and hesitations)? Am I practising using new words at home? Which words do I need to pronounce better? Am I talking to different people (e.g., teachers, friends) in different ways? Strategies Listen to people speaking on the radio and on TV and repeat to yourself a main idea you have heard. Make yourself talk to someone you don't know in the class. Practise asking different sorts of questions. Time yourself (with a watch or clock) so you speak with fewer pauses. Listen to how people change meanings by saying words louder or more slowly.	Prompts Am I reading different types of text to learn more information and learn about ways people use language? Can I understand the difference between main ideas and details? Strategy Ask yourself if you have read about this in your first language.	Prompts Have I checked that my ideas are organised in a sensible order? Have I written as much as I need to for my writing purpose? Have I checked for missing words? Have I tried to use new vocabulary? Does my writing meet my purpose for writing? In completing the writing task, have I met my learning goal? Strategies Talk or make notes about what you know before you start. Make a plan for your writing and check that your plan fits the task and the audience for your work.	Prompts Can I explain what I've learned to a friend, someone in my group, or someone at home? What do I know at the end of a topic study that I didn't know at the beginning? Strategies Think about how what you are learning today links to what you have already learned about and summarise this in a notebook. Ask yourself if you have read about this in your first language. Talk with a friend about your learning, in either your first language or English, to help you understand and see if your ideas match each other's. Complete a time trial – give yourself ten minutes at home to write down everything you remember about a topic. Then check in your textbook to see what you've remembered and what you left out.

Record of Progress



It would be useful to photocopy this form and complete it three times per year for each learner, to track progress over time, and keep it with student records.

Name:	
Year level:	
ESOL number (if funded):	
Assessment date:	

	Oral language: listening	Oral language: speaking	Reading	Writing
Stage (please circle)	F 1 2 3	F 1 2 3	F 1A 1B 1C 1D/2A 2B 2C/3A 3B 3C 3D/4A	FA FB 1 2A 2B 3
Assessment tool (see pp. 17–28 of ESOL Progress Assessment Guidelines)				
Level of assistance (teacher-guided, peer, or independent)				
Task type (e.g., a speech, a journal entry, a test)				
Context of assessment (ESOL class or mainstream)				
Hours per week of ESOL specialist classes				
Next steps				
Other comments				

Glossary



academic vocabulary

words that are used in academic contexts or with academic topics. These words include words for specific subjects or disciplines and general academic vocabulary that is used for many different subjects (see *Effective Literacy Strategies in Years 9 to 13*, page 28). Some words have meanings that are different when the word is used in a specific academic subject rather than in everyday contexts, for example, in the subject of mathematics "mean" refers to the average of a set of scores, whereas its everyday meanings include "stingy", "cruel", and "unkind".

adverb

An adverb is any word (or sometimes a group of words) that modifies or adds to the meaning of verbs, adjectives (including numbers), clauses, sentences, and other adverbs. Adverbs typically answer questions such as how?, when?, or where? For example, "In the wintertime they usually treated her well", "An extremely small child entered the room quietly."

adverbial phrase

a group of words functioning as an **adverb** in a sentence, for example, "I'm going to the shop *to buy a drink*."

article

"A" is called an indefinite article; "the" is called a definite article. (For more information about articles, see *Exploring Language: A Handbook for Teachers*, page 47.)

clause

a group of words containing a subject and verb, for example, "I'm going." A clause may be a **subordinate [dependent] clause** or a **main [independent]** clause.

cognitive academic language proficiency

The ability to use academic language is sometimes called cognitive academic language proficiency (CALP). The ability to use social language is sometimes called basic interpersonal communication skills (BICS). CALP usually takes more time to acquire than BICS.

cohesion

the way a text is formed into a united whole through the use of linking words, nouns and pronouns, synonyms, and other cohesive devices

collocate with

(of two or more words) to be commonly used together. For example, "go" collocates with "swimming", as in "go swimming", but it does not collocate with "tennis". A verb that collocates with "tennis" is "play", as in "play tennis".

collocation

two (or more) words that are commonly used together

complex sentence

a sentence that has a **main clause** and at least one **subordinate clause**, for example, "The bike was smaller [main clause] than I had expected [subordinate clause]."

compound sentence

a sentence containing at least two **main clauses**, linked by a **conjunction** ("and", "but", "or", and so on)

conjunction

a joining word, for example, "and", "but", "or"

content words words that have some meaning on their own and refer to an action,

state, object, idea, and so on. (In contrast, functional words or **structural words** indicate relationships between other words and

don't tend to have a clear meaning on their own.)

decode read individual words, that is, translate them from the shapes of

written language into the sounds of oral language (often silently) by making links between letters or letter clusters and their associated sounds, using visual and grapho-phonic sources of information in a text in conjunction with semantic and syntactic sources of information in the text and prior knowledge of literacy learning

dependent clause see subordinate clause

determiner a word that quantifies or identifies nouns, including articles,

numbers, and possessive adjectives

discourse Discourse is the level of language beyond the sentence. Spoken

discourse can refer to oral texts such as dialogues or monologues, while written discourse can refer to parts of written texts or entire

written texts.

elaborate on to enhance understanding of texts (oral, audio, visual, or written) by

using supplementary information, explanations, or other material (which may include visuals). It is preferable to elaborate on language structures or vocabulary rather than to simplify them for

learners after the Foundation Stage or Stage 1.

ellipsis leaving out one or more implied words from a sentence, for example,

"[I've] Got it."

finite verb A finite verb changes according to person, number, tense, and so

on. It is a verb that has a subject—verb relationship within a sentence or a **clause**, for example, "the dog *ran* away", "I *like* people who *are* polite." A **non-finite verb** does not have this relationship, for example, "I want *to run* away", "It's easy *to like* children", "*Being*

polite is very important."

formulaic chunk a phrase or sentence that learners remember and use without

necessarily understanding the individual words, such as "How are

you?"

general vocabulary words that are used in many different everyday contexts

high-frequency word a word that occurs often in speech or writing

homonym words that have the same sound but different spellings and/or

meanings, for example, "their" and "there"

idiom a saying that has a different meaning from the individual meanings

of the words that it consists of and is often used in informal contexts,

for example, "She's over the moon about the baby."

idiomatic containing **idioms**

imperative verb a verb expressing a command or request, for example, "come" in

"Come here!" and "remember" in "Please remember me."

independent clause see main clause

intensifier a word used to make the meaning of another word or phrase

stronger, for example, "very" in "very hot", "so" in "so fast", and

"really" in "really angry"

interlanguage the language used in transitional phases of learning an additional

language. This language is not a standard form of either the learner's first language or the **target language** but has elements of each, and may also include elements that come from aspects of language

learning, such as "overgeneralising" grammar rules.

lexical referring to the lexis or lexicon (all of the **content words**) of a

language

lexical item a word or group of words that has a specific meaning. For example,

"drink milk" contains two lexical items, but "traffic light" contains

only one.

main clause (independent clause) a **clause** that can function as a sentence by

itself, for example, "If we all go outside [subordinate/dependent

clause], we can play in the sunshine [main clause]."

metacognitive referring to a learner's awareness of how they think and learn

minimal pair two words that have only one different sound, for example, "ship"

and "sheep" – these can be hard for English language learners to

differentiate

modal verb a verb that expresses obligation, permission, possibility, ability, or

degrees of probability or obligation, for example, "can", "could", "may", "might", "must", "should", "will", "would" (refer to *Exploring*

Language, pages 66-68)

modes Speaking, listening, reading, writing, viewing, and presenting are

sometimes referred to as the modes of language use. There are two oral language modes, two written language modes, and two visual language modes. There are three modes for the production of language (speaking, writing, and presenting) and three modes for its

comprehension (listening, reading, and viewing).

modifier a word, phrase, or clause that occurs before and/or after a noun and

modifies the meaning of that noun, for example, "the shining eyes of

my daughter"

morphology the study of the meaning-related structure of words. Morphemes

are units of meaning that make up words; some words consist of one morpheme (such as "cat"), and some are combinations of

morphemes (for example, "un+interest+ed").

native speaker a person who speaks a language (in this booklet, usually English) as

their first language

non-finite verb a verb that does not have a direct subject–verb relationship and

does not change according to person, number, tense, and so on, for example, "I want to run away", "It's easy to like children", "Being

polite is very important."

non-verbal language all types of body language, such as gestures, movements, and facial

expressions. This is considered part of oral language.

noun phrase In linguistics, "phrase" refers to a group of words that has a meaning

but does not have both a subject and a **finite verb** (so it is not a **clause**). A phrase is categorised by its most important part, for example, "the big dog" is a noun phrase. A noun phrase may be a

single word, for example, "I".

overgeneralising In linguistics, "overgeneralising" means applying a grammar rule in

a language context in which it is incorrect, for example, using the plural suffix -s with the noun "sheep" and saying "sheeps". This is a sign that a language learner is beginning to know and understand

the rules of the target language.

passive construction a sentence construction in which the subject undergoes the action

of the verb, for example, "He was remembered" (as opposed to an active construction, in which the subject performs or experiences the

action, for example, "He remembered")

phonemic awareness awareness of the separate sounds within words

phonological knowledge knowledge of the sound system of a language

phrasal verb a verb consisting of a verb and a preposition or adverb, or both. A

phrasal verb as a whole has a meaning that differs from the meanings of each of the parts, for example, "He *caught on* very quickly." (Refer

to Exploring Language, pages 68-69.)

phrase a group of words that forms part of a sentence but does not express

a complete thought. (In linguistics, it means a group of words that

does not have both a subject and a **finite verb**.)

possessive adjective a word that occurs before a noun and indicates the possession of this

noun – "his", "her", "their", "your", "our"

prepositional phrase a phrase that begins with a preposition, for example, "in the car",

"outside the house"

pronoun a word that stands in place of a noun, for example, "I", "he", "you"

proper noun a name of a person or place, beginning with a capital letter, for

example, "Li Ling", "Sāmoa"

prosodic features the prosodic features of a language include pitch, volume, speed,

intonation, and stress, all of which affect the way the sounds of the language are articulated. The way prosodic features are used can alter the meaning of what is said, for example, "John's bought a new *car*" (not a new bike) or "John's bought a *new* car" (not a second-hand one). Prosodic features are considered part of oral language.

a person or thing that a word (often a **pronoun**) refers to

relative clause a **subordinate clause** introduced by a **relative pronoun** (such as

"who", "which", "that"), for example, "That is a good idea, which we

should remember."

referent

relative pronoun the word used to introduce a **relative clause** – for example, "who",

"which", "that"

sensory verbs verbs that refer to feelings or senses, for example, "love" and "smell"

simple sentence a sentence containing only one main clause

structural words sometimes called functional or grammatical words; words such

as "a", "the", "to", and so on, which don't have a specific meaning in themselves but which are crucial for making sense of texts, for

example, "Mary was having a party."

subject pronoun a **pronoun** functioning as the subject of the sentence

subordinate clause (dependent clause) a clause that is introduced by words like "when",

"if", "after", "because", "unless", "as", "that", or "whether" and that is incomplete as a sentence without a **main clause**, for example, "If we all go outside [subordinate clause], we can play in the sunshine

[main clause]."

syntax the ways in which words in a language can be combined to make

sentences

target language the language being learned

technical vocabulary words that are subject-specific or have a subject-specific meaning,

for example, "knock on" is a technical term used in the sport of rugby and "standard deviation" is a technical term used in the

subject of statistics.

verbal language language in the form of words. This is considered part of oral

language.

verb phrase In linguistics, "phrase" refers to a group of words that has a meaning

but does not have both a subject and a **finite verb** (so it is not a **clause**). A phrase is categorised by its most important part. For example, in the sentence "I am going", "am going" is a verb phrase.

A verb phrase may be a single word.

References



- Biggs, J. and Moore, P. (1993). The Process of Learning. Sydney: Prentice Hall.
- Crystal, D. (1995). The Cambridge Encyclopedia of Language. Cambridge: Cambridge University Press.
- Heatley, A., Nation, I.S.P., and Coxhead, A. (2002). RANGE and FREQUENCY Programs. Available on the Internet at: www.vuw.ac.nz/lals/staff/paul-nation/RANGE.zip
- Ministry of Education (1996). *Exploring Language: A Handbook for Teachers*. Wellington: Learning Media.
- Ministry of Education (1999). Danger! Choices series. Wellington: Learning Media. (audiotape)
- Ministry of Education (2003a). *Effective Literacy Strategies in Years 9 to 13: A Guide for Teachers.* Wellington: Learning Media.
- Ministry of Education (2003b). *English Language Intensive Programme Years 7–13 Resource*. Auckland: Ministry of Education.
- Ministry of Education (2003c). *Quality Teaching for Diverse Students in Schooling: Best Evidence Synthesis.*Report from the Medium Term Strategy Policy Division. Wellington: Ministry of Education.
- Ministry of Education (2003d). *The New Zealand Curriculum Exemplars: English.* Wellington: Learning Media and the Learning Centre Trust of New Zealand. Available on the Internet at: www.tki.org.nz/r/assessment/exemplars/index_e.php
- Ministry of Education (2005a). ESOL Progress Assessment Guidelines. Wellington: Learning Media.
- Ministry of Education (2005b). *Oral Language Exemplars for the English Language Learning Progressions*. Christchurch: Visual Learning. (DVD)
- Ministry of Education (2006). Effective Literacy Practice in Years 5 to 8. Wellington: Learning Media.
- Ministry of Education (2007a). Junior Journal 34 and 35. Wellington: Learning Media. (CD)
- Ministry of Education (2007b). The New Zealand Curriculum. Wellington: Learning Media.
- Ministry of Education. Te Kete Ipurangi The Online Learning Centre: ESOL Online. www.tki.org.nz/r/esol/esolonline/
- Ministry of Education (forthcoming). Making Language and Learning Work 3. (DVD)
- Ministry of Education (forthcoming). Oral Language in Years 4–8.
- Ministry of Education (forthcoming). Supporting English Language Learning in Primary Schools.
- Ministry of Education and The University of Auckland (2003). asTTle: Assessment Tools for Teaching and Learning: He Pūnaha Aromatawai mō te Whakaako me te Ako. Version 2. Wellington: Learning Media. (CD-ROM)
- van Hees, J. (2007). Expanding Oral Language in the Classroom. Wellington: New Zealand Council for Educational Research.